CITY OF SANTA ROSA 2021 Report of Diversity of City Council Appointees

Section 11 of the City of Santa Rosa's Charter requires an annual report on the diversity of Council appointments for boards, commissions, and committees. Additionally, Section 11 states, "The report shall contain, but is not limited to, the total number of appointments in a given year, the total number of applications in a given year, and relevant diversity information including geographic and ethnic diversity. Further, the report will evaluate the progress and success of increasing the diversity of appointments."

In addition to the specified requirements, this report includes data on gender diversity¹.

The table below lists the bodies included in the report with the overview of applications received in 2021 and appointments made in 2021.

2021 Boards, Commissions, Committees	Applications Received	Appointments Made
Art in Public Places (APPC)	5	5
Bicycle & Pedestrian Advisory Board (BPAB)	15	5
Board of Community Services (BOCS)	7	5
Board of Building Regulation Appeals (BOBRA)	0	3
Board of Public Utilities (BPU)	2	4
Community Advisory Board (CAB)	17	11
Cultural Heritage Board (CHB)	5	6
Design Review Board (DRB)	3	5
Housing Authority	29	4
Measure "O" Oversight Committee (Mea O)	4	5
Personnel Board	7	3
Planning Commission (PC)	4	5
Waterways Advisory Committee (WAC)	0	0
Total	98	61

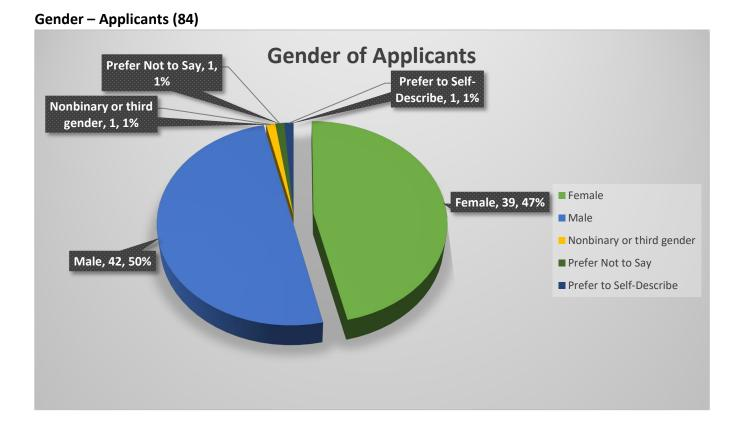
The demographics of applications received ("Applicants") and appointments made ("Appointees") for Board, Commission, and Committee members ("Appointees") are from within the calendar year of 2021. The information provided is based on self-reports:

• 100% of Applicants (84 out of 84) reported gender information

Applicants may submit multiple applications, therefore applications received may be higher than applicants. Total applications received (98), Total unique applicants (84)

- 99% of Applicants (83 out of 84) reported race/ethnicity information
- 98% of Applicants (82 out of 84) provided a home address that could be mapped (e.g. not a P.O. box)

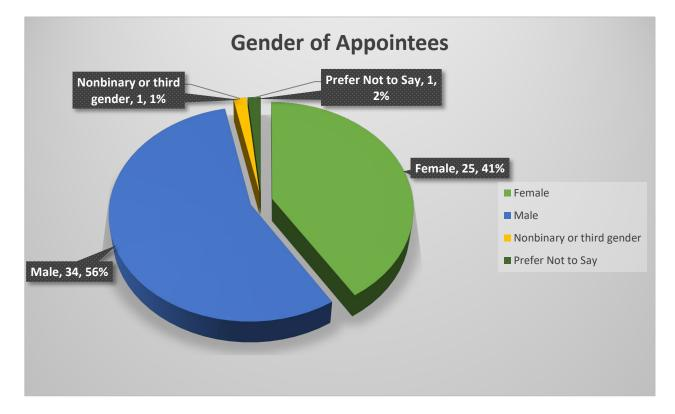
¹ Gender options include Male, Female, Non-Binary/Third Gender, or Prefer not to say.



Gender of Applicants by Board (98)

	APPC	BPAB	BOCS	BPU	CAB	CHB	DRB	НА	Measure" O"	PB	PB	Grand Total
Female	2	6	3		9	2	2	17	2	2	2	47
Male	2	9	4	2	9	2	1	10	2	4	1	46
Nonbinary or third gender								1		1		2
Prefer not to say	1										1	2
Prefer to self-describe								1				1
Grand Total	5	15	7	2	18	4	3	29	4	7	4	98

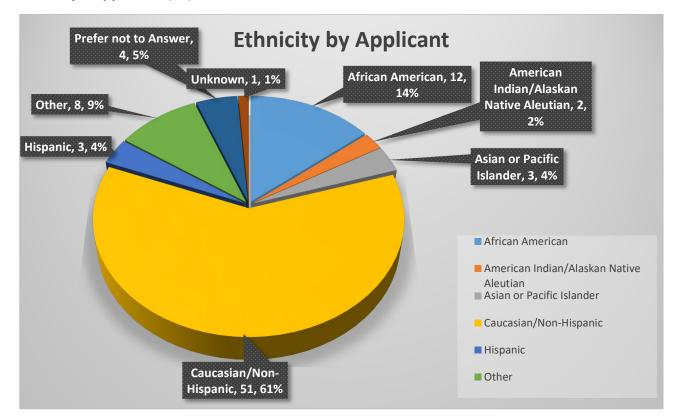
Gender of Appointees (61)



Gender of Appointees by Board (61)

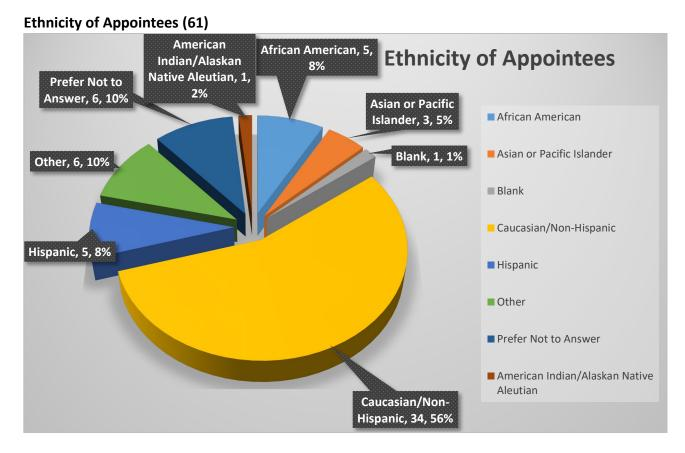
	APPC	BPAB	BOBRA	BOCS	BPU	CAB	CHB	DRB	НА	Measure "O"	PB	PC	Grand Total
Female	3	1		2	1	7	3	1	1	3	1	2	25
Male	2	4	3	3	3	4	3	4	3	2	1	2	34
Nonbinary or													
third gender											1		1
Prefer Not to Say												1	1
Grand Total	5	5	3	5	4	11	6	5	4	5	3	5	61

Ethnicity – Applicants (84)



Ethnicity of Applicant by Board (98)

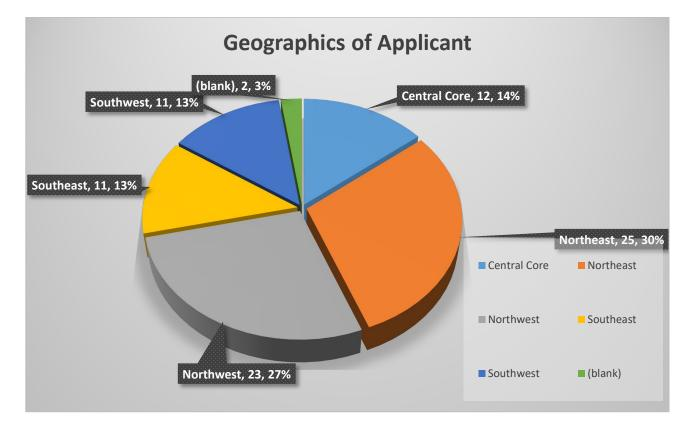
	APPC	BPAB	BOCS	BPU	CAB	CHB	DRB	НА	Measure "O"	PB	РС	Grand Total
African American		1	2		2	2		4	3	1	1	16
American Indian/Alaskan												
Native Aleutian			1					1				2
Asian or Pacific Islander					2			1				3
Caucasian/Non-Hispanic	4	13	3	2	12	1	3	13	1	5	2	59
Hispanic					1			2				3
Other		1	1			1		5		1		9
Prefer not to Answer	1				1			2			1	5
Unknown								1				1
Grand Total	5	15	7	2	18	4	3	29	4	7	4	98



Ethnicity of Appointees by Board (61)

	АРРС	BPAB	BOBRA	BOCS	BPU	CAB	CHB	DRB	НА	Measure "O"	PB	PC	Grand Total
African American				1		1	1		1	1			5
American Indian/Alaskan Native													
Aleutian				1									1
Asian or Pacific Islander					1	1	1						3
Blank						1							1
Caucasian/Non-Hispanic	3	2	3	3	3	4	3	4	2	3	1	3	34
Hispanic	1					3					1		5
Other	1						1		1	1	1	1	6
Prefer Not to Answer		3				1		1				1	6
Grand Total	5	5	3	5	4	11	6	5	4	5	3	5	61

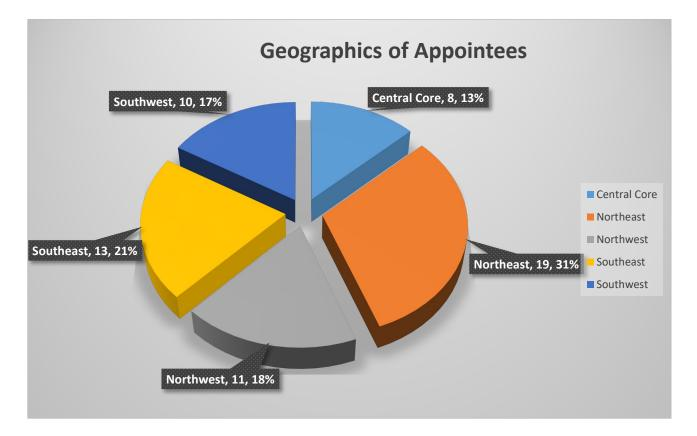
Geographics of Applicants (84)



Geographics of Applicants by Board (98)

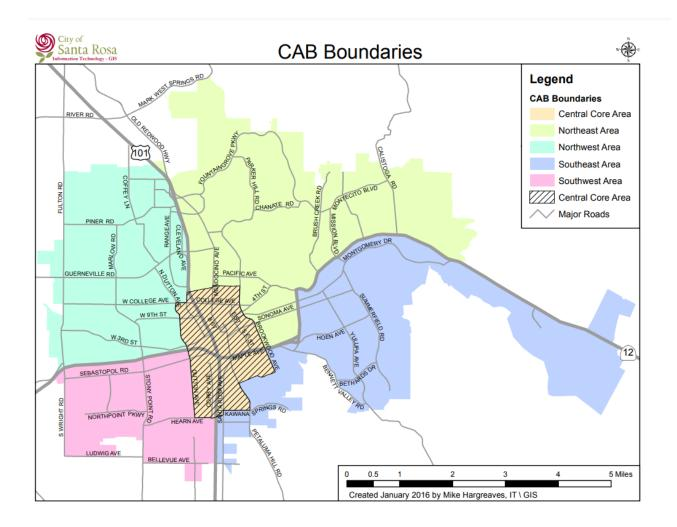
	APPC	BPAB	BOCS	BPU	CAB	CHB	DRB	НА	Measure "O"	PB	PC	Grand Total
Central Core		4	2		2	1		6	2	1		18
Northeast	4	3	2	1	6	1		5	1	2	2	27
Northwest	1	4	1		4	2		11		1	1	25
Southeast		2			3		3	3		2	1	14
Southwest		2	2	1	2			3	1	1		12
(blank)					1			1				2
Grand Total	5	15	7	2	18	4	3	29	4	7	4	98

Geographics of Appointees (61)



Geographics of Appointees by Board (61)

	АРРС	BPAB	BOBRA	BOCS	BPU	CAB	CHB	DRB	НА	Measure "O"	PB	РС	Grand Total
Central Core	1			1	1	1	1		1		1	1	8
Northeast			2		1	6	4	3			1	2	19
Northwest	2	3	1	1		1	1		2				11
Southeast	2	1		2	1	1		2		2	1	1	13
Southwest		1		1	1	2			1	3		1	9
Grand Total	5	5	3	5	4	11	6	5	4	5	3	5	61



The following table shows trends in Applicant diversity from 2014 to 2021 (based on self-reports). Please note that in 2018, data was collected through the Granicus Boards and Commissions on-line application portal. Prior to 2017, data was gathered manually. 2018 data below shows 52 unique applicants. 2019 data below shows 55 unique applicants. 2020 data below shows 39 unique applicants. 2021 data below shows 84 unique applicants.

		Ge	nder				Race	/Ethnici	ty				Ge	ographic Location			
Year	Μ	F	NB	n/a	w	н	В	A/PI	AI/A N	0/М	n/a	NE	NW	SE	sw	С	n/a
2014	26	22			35	6	1	0	0	1		18	5	6	2	2	
2015	17	23			28	5	1	1	0	1		17	6	4	1	4	
2016	20	25			35	6	2	2	0	1		21	8	6	0	6	
2017	30	33			47	9	2	2	0	2		25	12	11	3	10	
2018	32	17		3	37	2	3	1	2	2	5	20	9	6	7	9	1
2019	16	36		3	32	9	0	2	3	3	6	12	14	10	3	6	10
2020	21	16		2	25	5	1	0	0	3	5	12	9	8	2	8	
2021	42	39	1	2	51	3	12	3	2	8	5	25	23	11	11	12	2

Abbreviation Key

Gender: M - Male, F – Female, NB – Nonbinary or third gender N/A – Prefer Not to Say/Blank/Prefer to Self-Describe

Race/Ethnicity: W - White, B- Black/African American, H - Hispanic, A/PI - Asian/Pacific Islander, AI/AN - American Indian/Alaskan Native, O/M - Other/Multi-racial, n/a = Prefer not to answer or blank **Geographic Location:** NE- Northeast, NW - Northwest, SE - Southeast, SW – Southwest, C - Core

