FY 2022/23 Housing Authority Budget Study Session

APRIL 25, 2022

PRESENTERS: MEGAN BASINGER, EXECUTIVE DIRECTOR

KATE GOLDFINE, ADMINISTRATIVE SERVICES OFFICER



Housing Authority Mission

To ensure adequate, decent, safe and sanitary housing for qualified people within Santa Rosa consistent with Federal, State and local law.



FY 21/22 Accomplishments Rental Housing Assistance

- •Initiated American Rescue Plan Act (ARP) Emergency Housing Voucher Program 131 new vouchers
- •Completed 1,681 inspections that were postponed in 2020 and 2021 due to COVID.
- •Continued HOME funded Tenant Based Rental Assistance to approx. 35 clients
- Completed the following Project-Based Voucher (PBV) projects:
 - 53 PBVs to Windsor Veterans Village, 60 total units targeted to veterans
 - 10 PBVs to Alta Madrone Apartments, 48 total units targeted to families (including VASH veterans)
 - 8 PBVs to Sage Commons, 54 total units targeted to homeless persons*
- •Committed PBVs to the following projects:
 - 16 to Burbank Ave Apartments, 64 total units targeted to families and homeless persons*
 - 13 to 3575 Mendocino Ave Phase II, 38 total units targeted to seniors*

*Also received funding from Housing Trust



FY 22/23 Strategic Goals and Initiatives Rental Housing Assistance

•Utilize ARP Emergency Housing Voucher funding and allotment of 131 vouchers to achieve 100% lease up rate.

- •Increase leasing in the Housing Choice Voucher program.
- •Utilize HOME funding to provide monthly tenant based rental assistance to 45 income qualifying individuals/families.

•Utilize the resources of the Housing Choice Voucher program to support the preservation and development of affordable housing.



FY 21/22 Accomplishments Housing Trust

- •Developing HOME-ARP Allocation Plan, including holding public hearings and community meetings and consulting with the Continuum of Care.
- Performed compliance monitoring on over 4,000 units
- •Received the California State Permanent Local Housing Grant for \$4.2M over five years
- •Committed funding to affordable housing projects:
 - \$410K for acquisition and pre-development to Hearn Veteran's Village, 32 units targeted to homeless veterans
 - \$284K for construction to Burbank Ave, 64-unit complex targeted to families and homeless persons*
 - \$1.6M for construction to 3575 Mendocino Ave Phase II, 38 additional units targeted to seniors*



FY 22/23 Strategic Goals and Initiatives Housing Trust

- •Manage loan \$155M loan portfolio and compliance monitoring for 5,000+ units annually.
- •Solicit, evaluate, originate and close loans for affordable housing development, conversion and rehabilitation.
- •Pursue additional funding opportunities to further create and preserve affordable housing in Santa Rosa.
- •Continue management and oversight of \$38.4M of one-time CDBG-DR funds, received as a result of the 2017 Tubbs Fire, to facilitate loans for five projects totaling 377 new affordable housing units.
- •Continue management and oversight of one-time COVID related funding, including CARES Act Community Development Block Grant- CV funding of \$2.3M and HOME-ARP funding of \$2.7M.



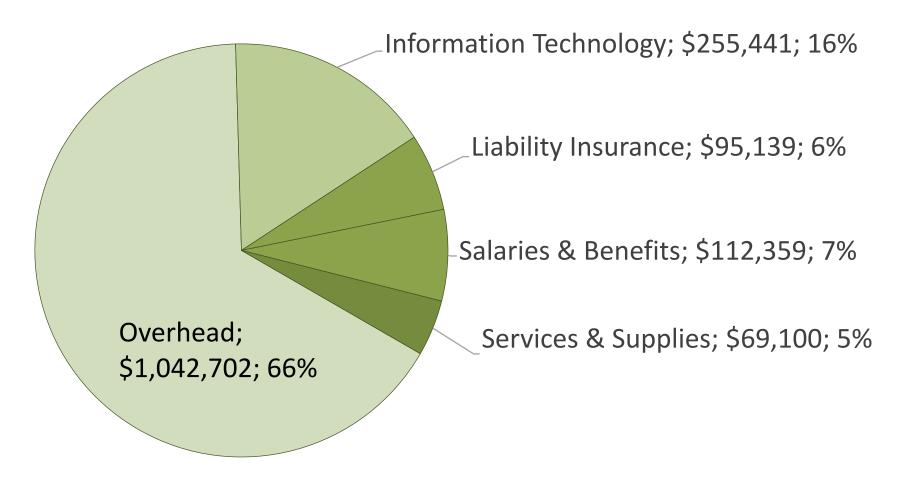
FY 22/23 Proposed Budget Summary

| | 2021/22 Adopted | 2022/23 Proposed | \$ Change | % Change |
|--------------|--------------------|---------------------|------------|----------|
| Funding | 44,499,064 | 54,998,395 | 10,499,331 | 24% |
| Expenditures | 44,117,345 | 54,584,193 | 10,466,848 | 24% |

- Administration
- Rental Housing Assistance
- Housing Trust



FY 2022/23 Administration Budget \$1,574,741





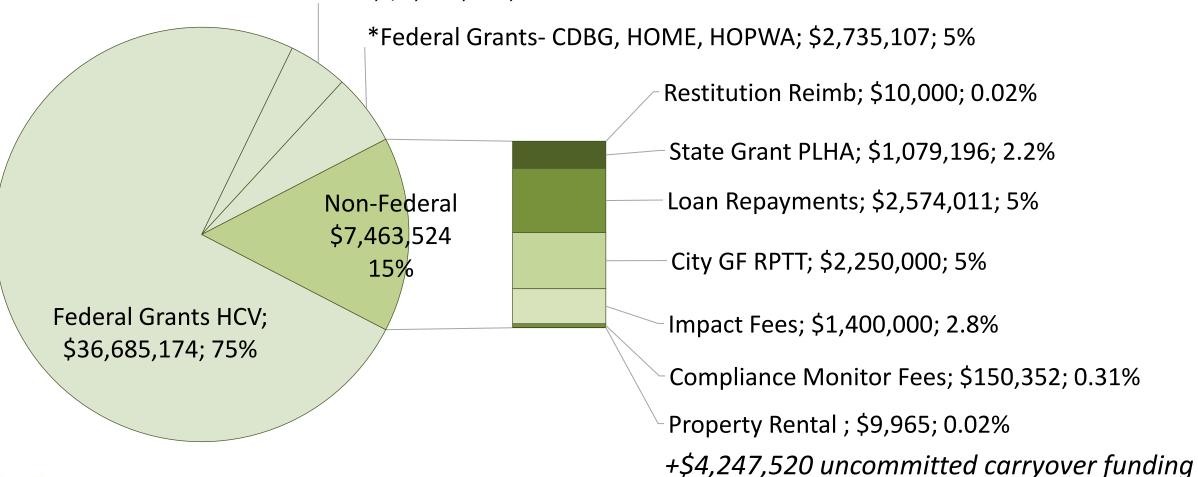
FY 2022/23 Administrative Budget

| | 21/22 Adopted | 22/23 Proposed | \$ Change | % Change |
|------------------------|---------------|----------------|-----------|----------|
| Cost Recovery | 1,435,301 | 1,574,740 | 139,439 | 10% |
| Salaries & Benefits | 100,413 | 112,359 | 11,946 | 12% |
| Services & Supplies | 72,425 | 69,100 | (3,325) | -5% |
| Liability Insurance | 44,145 | 95,139 | 50,994 | 116% |
| Information Technology | 239,068 | 255,441 | 16,373 | 7% |
| Overhead | 979,250 | 1,042,702 | 63,452 | 6% |
| Total Expenditures | 1,435,301 | 1,574,741 | 139,440 | 10% |
| FTE Positions | 0.9 | 0.9 | - | - |



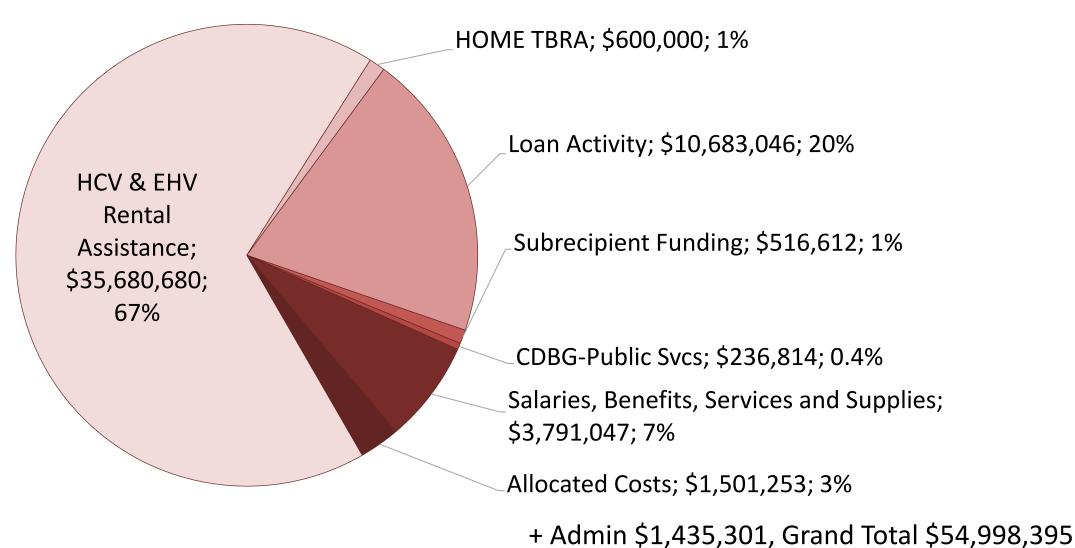
FY 2022/23 Funding \$49,176,135

Federal Grants EHV; \$2,282,330; 5%





FY 2022/23 Expenditures \$53,009,452





FY 2022/23 Rental Assistance Budget

| | 21/22 Adopted | 22/23 Proposed | \$ Change | % Change |
|---------------------|---------------|----------------|-----------|----------|
| Federal Grants- HCV | 34,666,182 | 36,685,174 | 2,018,992 | 6% |
| Federal Grants- EHV | 0 | 2,282,330 | 2,282,330 | - |
| Restitution Reimb. | 10,000 | 10,000 | 0 | 0% |
| Total Revenue | 34,676,182 | 38,977,504 | 4,301,322 | 12% |
| | | | | |
| Salaries & Benefits | 1,591,853 | 1,997,565 | 405,712 | 25% |
| Services & Supplies | 248,859 | 362,811 | 113,952 | 46% |
| Allocated Costs | 802,271 | 926,448 | 124,177 | 15% |
| Rental Assistance | 32,023,200 | 35,680,680 | 3,657,480 | 11% |
| Total Expenditures | 34,666,183 | 38,967,504 | 4,301,321 | 12% |
| FTE Positions | 12.25 | 14.5 | 2.25 | - |



FY 2022/23 Rental Assistance Budget

- •Addition of Emergency Housing Voucher Program 131 vouchers
 - Rental assistance
 - Administrative funding
- Large increase in Housing Choice Voucher Administrative Funding
 - Added 2.25 FTEs to work on delayed/added workload
- •Increase in per unit rental assistance



FY 2022/23 Housing Trust Budget

Housing Author

| | 20/21 Adopted | 21/22 Proposed | \$ Change | % Change |
|--------------------------------|---------------|----------------|-----------|----------|
| New Revenue | 5,225,816 | 7,948,631 | 2,722,815 | 52% |
| New Transfer | 515,038 | 2,250,000 | 1,734,962 | 337% |
| Uncommitted Carryover | 2,646,727 | 4,247,520 | 1,600,793 | 60% |
| Total Funding | 8,387,581 | 14,446,151 | 6,058,570 | 72% |
| | | | | |
| Salaries & Benefits | 1,093,485 | 1,237,948 | 144,463 | 13% |
| Services & Supplies | 148,350 | 132,723 | (15,627) | -11% |
| Allocated Costs | 568,255 | 574,805 | 6,550 | 1% |
| Project Admin | 60,000 | 60,000 | 0 | 0% |
| Loan Activity | 4,688,105 | 10,683,046 | 5,994,941 | 128% |
| Subrecipient Funding | 517,857 | 516,612 | (1,245) | 0% |
| Tenant Based Rental Assistance | 709,260 | 600,000 | (109,260) | -15% |
| CDBG Public Services | 230,549 | 236,814 | 6,265 | 3% |
| Total Expenditures | 8,015,861 | 14,041,948 | 6,026,087 | 75% |
| FTE Positions | 6.85 | 7.6 | .75 | - |

FY 22/23 Housing Trust Budget

- Large increases to funding sources
 - Real Property Transfer Tax increase to affordable housing due to ARP funding homeless services
 - New State Permanent Local Housing Allocation grant
 - Loan repayments
 - Lantana paydown
 - Uncommitted carryover
 - Still awaiting HUD allocations for CDBG, HOME and HOPWA
- Large increase in loan activity
- Added staff to focus on added workload
- •Budgeted Reserve: \$404,203- meets target



FY 2022/23 Budget Process Next Steps

City Council Budget Study Session 5/10 and 5/11

Housing Authority Budget Hearings 6/20

City Council Budget Hearings 6/21

