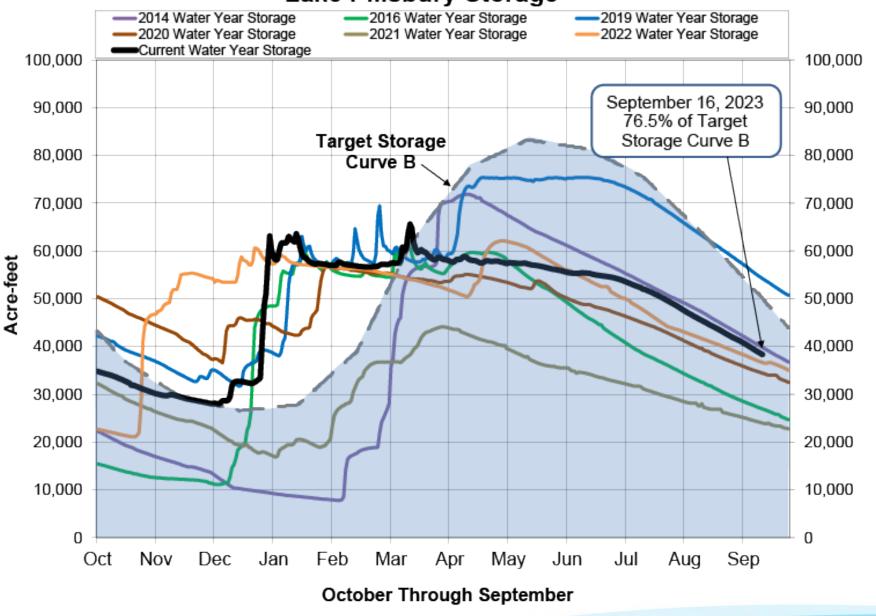
Water Supply Update

Board of Public Utilities Meeting September 21, 2023

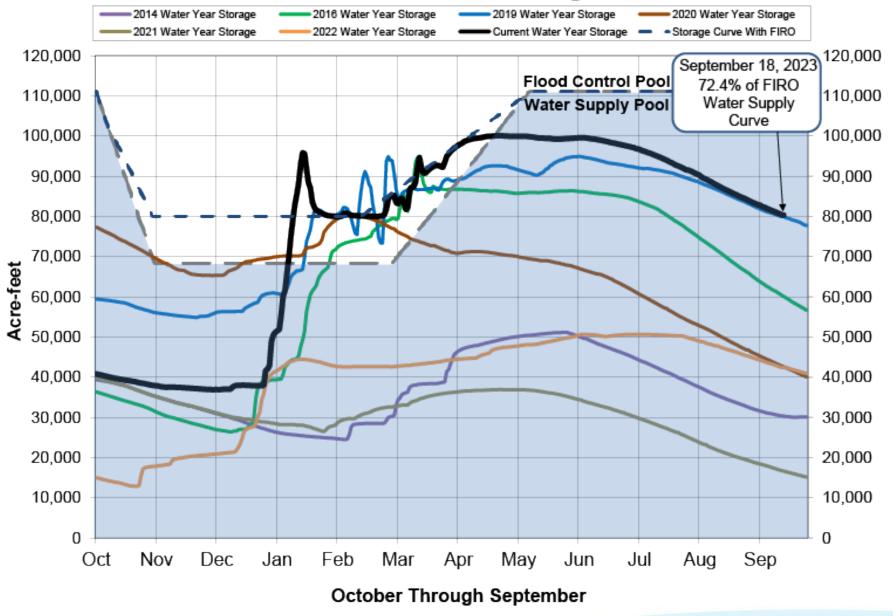
Claire Nordlie – Water Use Efficiency Coordinator



Lake Pillsbury Storage



Lake Mendocino Storage



Lake Sonoma Storage - 2013-2022 Average Water Year Storage 2014 Water Year Storage 2015 Water Year 2016 Water Year Storage 2019 Water Year Storage -2020 Water Year Storage ------ 2021 Water Year Storage 2022 Water Year Storage ■Current Water Year Storage - Minor Deviation Storage Curve September 18, 2023 92.2% of Minor Deviation 300,000 300,000 Buffer Pool Flood Control Pool 250,000 250,000 Water Supply Pool 200,000 200,000 **Acre-feet** 2000'000 150,000 100,000 100,000 50,000 50,000 0 0 Oct Nov Dec Jan Feb Mar Apr May Jun Jul Aug Sep

October Through September

Direct Install Program Update



- RFQ deadline August 2
- 6 responsive plumbers (3 local)
- Since June 2023:
 - 1,500 toilet installs pre-approved
 - All of Phase 1 Funding (\$1,500,000) has been committed
- Mid/late 2024, US Bureau of Reclamation funding (Phase 2) to be awarded - \$1,800,000




"Making Water Conservation a California Way of Life"

- 2018 Legislation: Long-Term Framework
 - Directed the State Water Board to adopt:
 - Water use efficiency standards
 - Performance measures for commercial, industrial and institutional water use
- Requires Urban Retail Water Suppliers to meet an agency-specific urban water use objective starting in 2027; begin annual reporting in 2024



Proposed Urban Water Use Objective



Provisions, and/or Bonus Incentive



Indoor Residential Standard

| Year | Standard (gallons per capita per day) |
|----------------|--|
| Present - 2025 | 55 |
| 2025 - 2029 | 47 |
| 2030 + | 42 |









Outdoor Standard: Residential and Dedicated Irrigation Meters

Residential

 Based on DWR provided aerial footage from 2018

Dedicated Irrigation Meters

 Based on staff developed landscape measurements



















Res-Outdoor Standard





Unit Conversion Factor Res-Outdoor Budget
Gallons Per Year



Water Loss Standard

Performance related standard based on water system characteristics and baseline water loss audit data submitted beginning in 2016 as required by SB 555 Legislation (2014)



*



*



=

4

System-Specific Standard
Gallons Per Connection per Day
(or Gallons Per Mile per Day)

Connections
Number of connections
served by Supplier

365 Number of days in the year Water loss
Budget
Gallons Per Year



Performance Measures: Commercial, Industrial, and Institutional

Jan. 1, 2025

Identify all disclosable buildings in in suppliers' service areas (>50,000 sq. ft.). July 1, 2025

Ban the irrigation of non-functional turf on CII landscapes. 20% by 2026 + 60% by 2028 + 100% by 2030

- Classify all CII customers in accordance with ENERGY STAR Portfolio Manager's categories.
- Identify all CII large landscapes that have mixeduse meters and either install DIM or employ in-lieu technologies for large landscapes.
- Design and implement a conservation program for customers at or above the 80th percentile for water use in each classification category that includes a best management practice for five categories: outreach, technical assistance and education; incentive; landscape; collaboration and coordination; operational.



State Water Board Rulemaking

- Notice and regulations were released August 18, 2023
- SWRCB Public Workshop will be held on October 4, 2023
- Public Comments are due on October 17, 2023
- SWRCB to finalize regulations in mid/late 2024



Next Steps

- Staff reviewing regulations and determining comments
- Santa Rosa Water will be presenting at October 4th SWRCB Public Workshop
- Staff will continue to follow rulemaking and keep Board updated



Questions?

