PRELIMINARY 2017/18 REGIONAL SYSTEM BUDGET AND ALLOCATION OF COSTS



Board of Public Utilities April 6, 2017

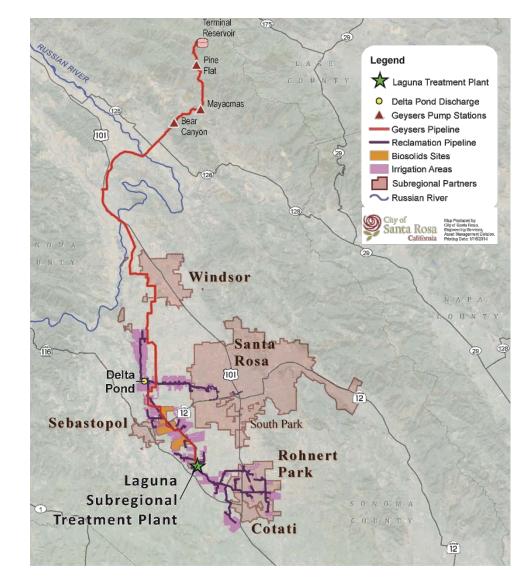


OUR FUTURE IN EVERY DROP

Regional Water Reuse System

Regional Partners

- Santa Rosa
- Rohnert Park
- Cotati
- Sebastopol
- South Park Sanitation District
- Theatre





OUR FUTURE IN EVERY DROP

Regional Budget Review Timeline

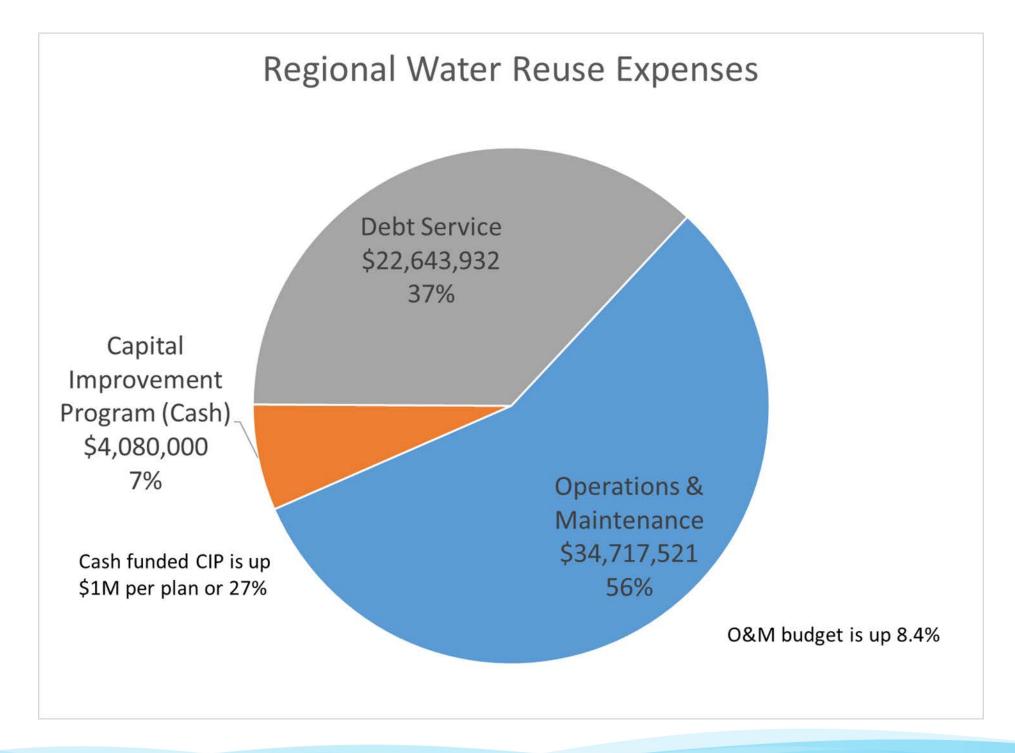
- 3/9 Preliminary TAC review of the O&M and CIP requests and preliminary allocations
- 3/16 Board of Public Utilities Study Session all Santa Rosa Water and Subregional O&M and CIP
- 4/6 TAC recommendation to BPU
- 4/6 BPU recommendation to City Council
- 4/18 City Council Subregional budget preliminary approval
- 5/1 Notify User Agencies of operating and debt requirements
- 5/16 City Council Budget Study Session
- 6/13 Council Budget Hearings



Regional Operating Expenditures Assure:

- Wastewater treatment operations, recycled water distribution, and biosolids distribution
- NPDES permit compliance activities including monitoring and reporting
- Mandated air quality permitting, monitoring, and reporting activities
- Hazardous materials and waste disposal permitting, monitoring, and reporting activities





Regional Water Reuse Budget Review

- Operations and Maintenance request up \$2.8 million or 8.7%
- Cash funded CIP request up 27% per \$1 million annual increase
- Combined Flow Based Allocation up 13.7%
- Debt Service Allocation up 9.8% from 2016/17
 - Was down 18% in 2016/17

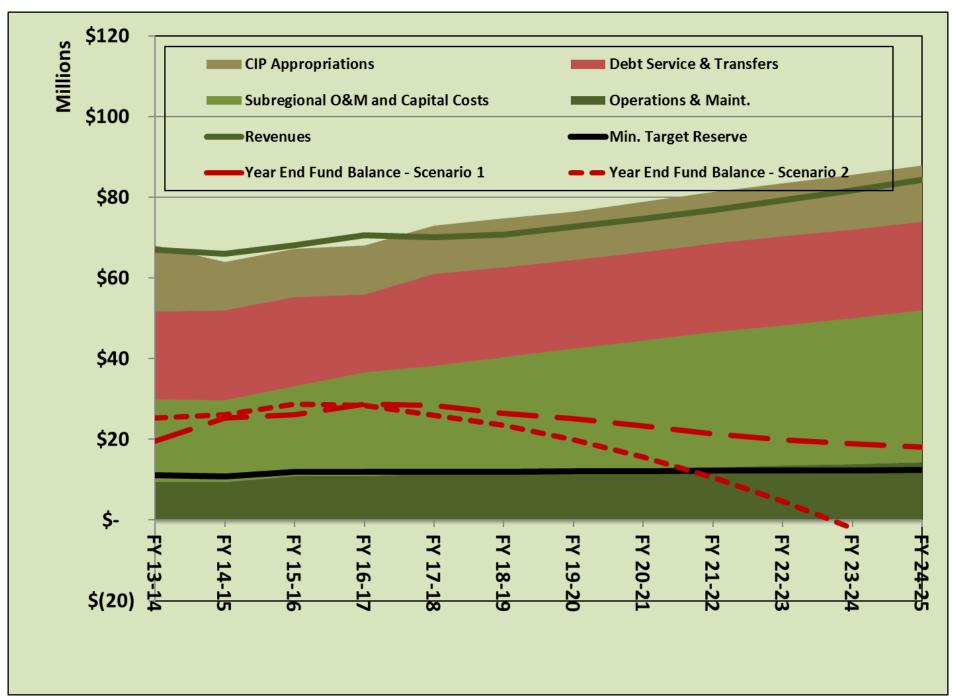
Proposed Allocation and Offset

2017/18										
	O&M	% of		% of		Apply Retained	Total less rate	\$ Change from	% Change from	% from each Agency -
	Contribution	Total	Debt Service	Total	Total	Refund	smoothing	2016/17	2016/17	total
Santa Rosa	\$26,571,169	72.89%	\$17,177,726	75.86%	43,748,894	0	43,748,894	4,533,761	<u>10.94%</u>	74%
Rohnert Park	\$6,751,242	18.52%	\$3,485,166	15.39%	10,236,408	624,906	9,611,503	457,691	5.00%	17%
Sebastopol	\$1,024,352	2.81%	\$655,866	2.90%	1,680,218	85,538	1,594,680	75,937	5.00%	3%
Cotati	\$907,699	2.49%	\$836,028	3.69%	1,743,728	62,078	1,681,650	80,079	5.00%	3%
SPCSD	\$1,199,330	3.29%	\$489,146	2.16%	1,688,475	88,369	1,600,107	76,196	5.00%	3%
	\$36,453,792	100.00%	22,643,932	100.00%	59,097,724	860,890	58,236,833	5,223,663	<mark>9.45%</mark>	100%

Remaining Retained Contributions

	2015/16				
	Refund +	Billed in			
	Change in	2016/17 for	2014/15		
	DS Reserve	Rate	Retained		Total
	Amounts	Smoothing	Refund	Total	Remaining
Santa Rosa	\$2,516,051	\$0		\$2,516,051	\$2,516,051
Rohnert Park	\$243,238	\$158,321	\$727,419	\$1,128,978	\$504,072
Sebastopol	\$88,475	\$105,398	\$78,612	\$272,485	\$186,947
Cotati	\$30,489	\$32,922	\$11,016	\$74,426	\$12,348
SPCSD	\$115,521	\$46,651	\$132,955	\$295,127	\$206,758
	\$2,993,773	\$343,292	\$950,002	\$4,287,067	\$3,426,177

Long Range Financial Plan – Wastewater Enterprise Fund



Recommendation

 It is recommended by Santa Rosa Water Staff and the Technical Advisory Committee (TAC) that the Board of Public Utilities, by resolution, recommend that the City Council approve the 2017/18 Regional Water Reuse System Operating and Maintenance, Capital Improvement, and Debt Service Budget and Allocation of Costs.



DISCUSSION / QUESTIONS?



OUR FUTURE IN EVERY DROP