




















ATTACHMENT 9

SEQUOIA GREEN Color Scheme Proposal

LOT	BASE		ROOF EAVE		TRIM & WOOD WORK		GARAGE DOOR		MAIN DOOR	
1	COVENTRY GRAY HC-169		WROUGHT IRON 2124-10		PAPER MACHE AF-25		WROUGHT IRON 2124-10		CLASSIC BURGUNDY HC-182	
2	SILVERY GRAY 2131-60		WROUGHT IRON 2124-10		WINTER WHITE 2140-70		WINTER WHITE 2140-70		VAN DEUSEN BLUE HC-156	
3	NOVEMBER RAIN 2142-60		WROUGHT IRON 2124-10		AMHERST GRAY HC-167		AMHERST GRAY HC-167		VAN DEUSEN BLUE HC-156	
4	CHELSEA GRAY HC-168		WROUGHT IRON 2124-10		STONINGTON GRAY HC-170		STONINGTON GRAY HC-170		CLASSIC BURGUNDY HC-182	