# 2020 Urban Water Management Plan and 2020 Water Shortage Contingency Plan

April 27, 2021 **City Council** 

Presented by Colin Close Sr Water Resources Planner





# California Urban Water Management Planning Act

- Who: Urban water retailers (at least 3,000 connections or 3,000 acre-feet/year)
- What: Assess long-term water supply adequacy and reliability (at least 20-year horizon)
- Why: Ensure water supply reliability.Comply with State law.Maintain eligibility for grants & drought assistance.

When: Every 5 years (July 1, 2021)



# California Urban Water Management Planning Act

#### **Key components**

- Public participation
- Water service area & system description
- Existing & future water demands
- Water supply availability & reliability
- Current & future demand management efforts
- Water shortage & contingency planning



## 2020 UWMP – new DWR requirements

- ✓ Lay description
- ✓ Coordination with land use authority
- ✓ 2021-2025 Drought Risk Assessment
- ✓ Distribution system water loss reports & State target
- ✓ Coordination w/ Groundwater Sustainability Agency
- ✓ Stand alone Water Shortage Contingency Plan



FINAL REPORT | JUNE 2021

City of Santa Rosa 2020 Urban Water Management Plan



JOINTLY PREPARED BY



## 2020 Urban Water Management Plan

## **UWMP** Chapters

**Executive Summary** 

Chapter 1 – Introduction/Overview

Chapter 2 – Plan Preparation

Chapter 3 – System Description

Chapter 4 – Water Use Characterization

Chapter 5 – Compliance with Conservation Target



## **UWMP** Chapters

Chapter 6 – Water Supply Characterization

Chapter 7 – Water Service Reliability

Chapter 8 – Water Shortage & Contingency Planning

Chapter 9 – Demand Management Measures

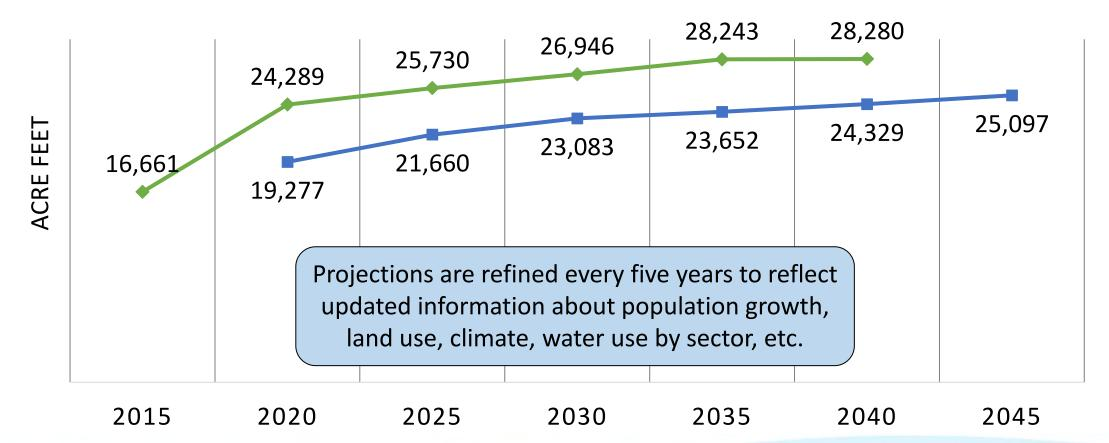
Chapter 10 – Plan Adoption, Submittal and Implementation

Appendices A – N (including WSCP in Appendix J)

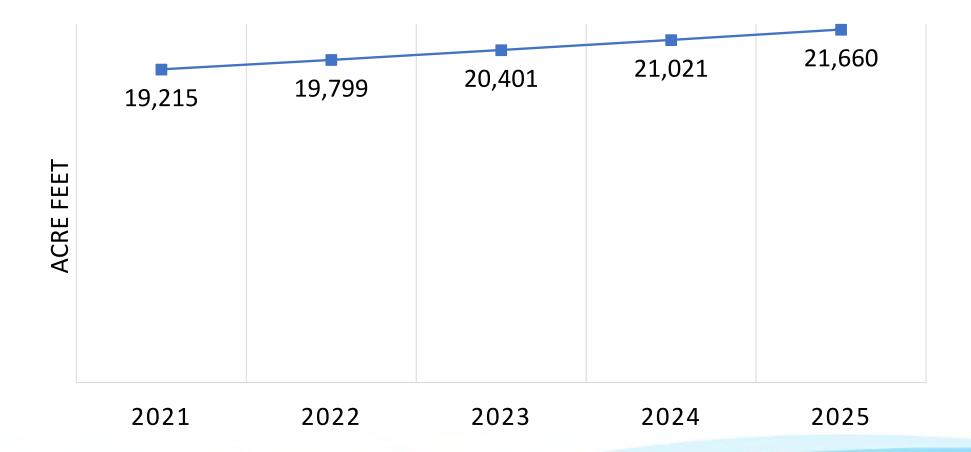


### Ch 4 Water Use Demand Projections: 2015 vs. 2020

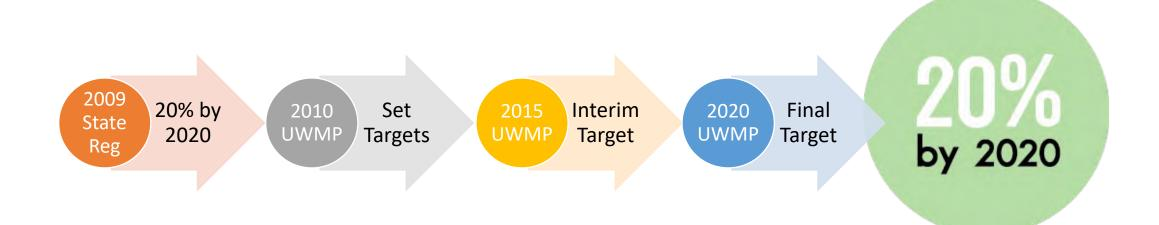
2015 Demand Projections (AFY)



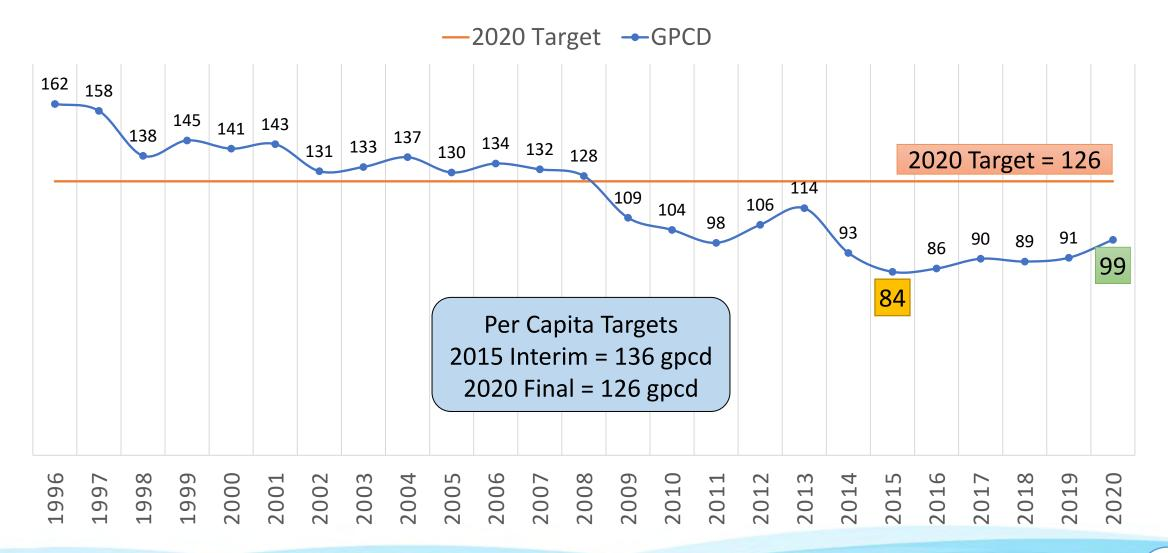
# Ch 4 Water Use 2021-2025 Estimated Demand (Drought Risk Assessment)



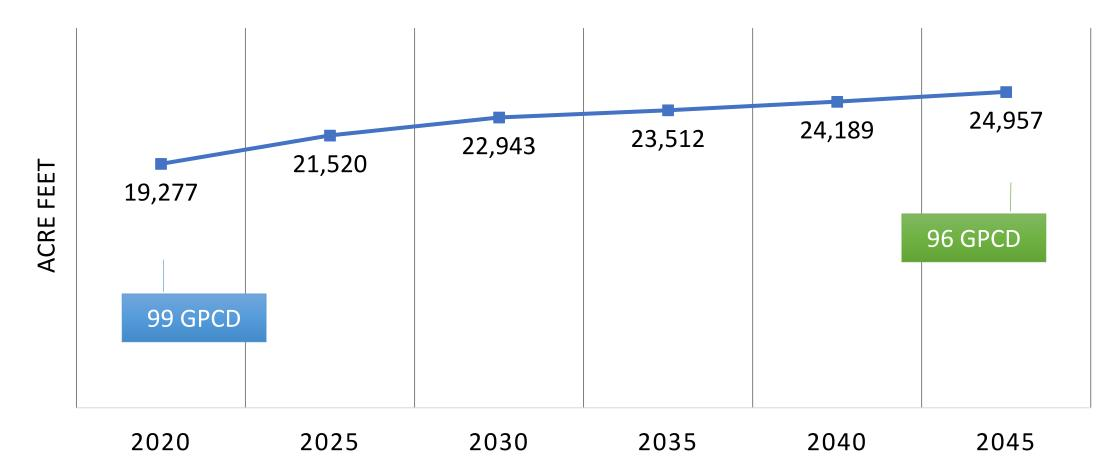
# Ch 5 Compliance with Targets 2009 Water Conservation Act (SB X7-7)



## Ch 5 Compliance with SB X7-7 Targets



2045 GPCD projection<sup>(a)</sup>



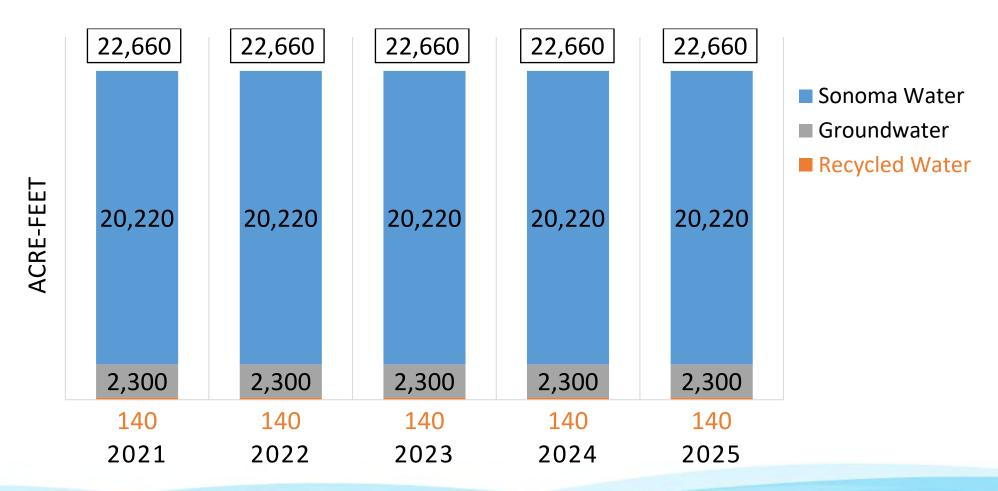
(a) SB X7-7 does not include recycled water in the GPCD calculation

### Ch 6 Water Supplies 2025-2045

29,100 AFY	Sonoma Water
2,300 AFY	City Wells (Farmers Ln)
140 AFY	Regional Recycled Water
31,540 AFY	Total

AFY = acre-feet per year

# Ch 6 Water Supplies 2021-2025 Dry Conditions (Drought Risk Assessment)




Ch 7 Water Service Reliability & Drought Risk Assessment

Water Service Reliability out to 2045

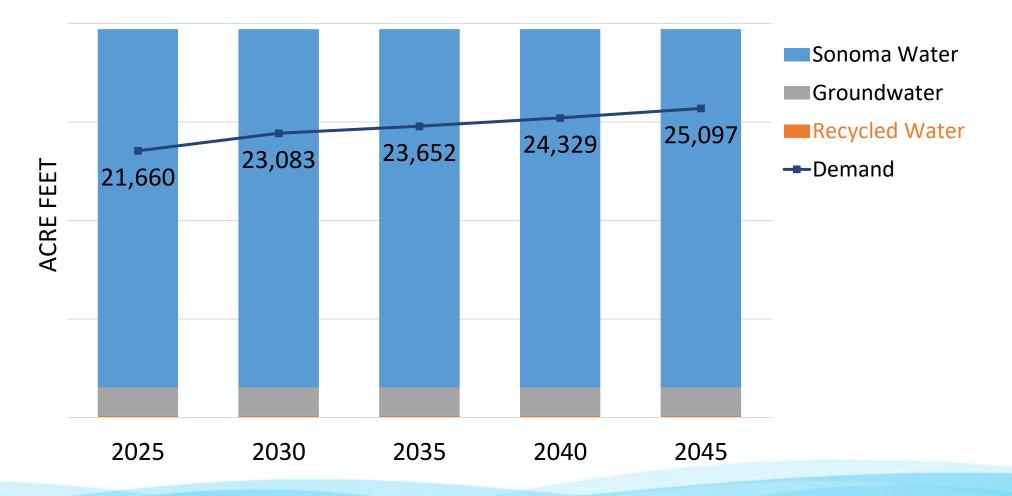
- Normal water years
- Single-dry year
- Dry five-year periods

Drought Risk Assessment for 2021-2025

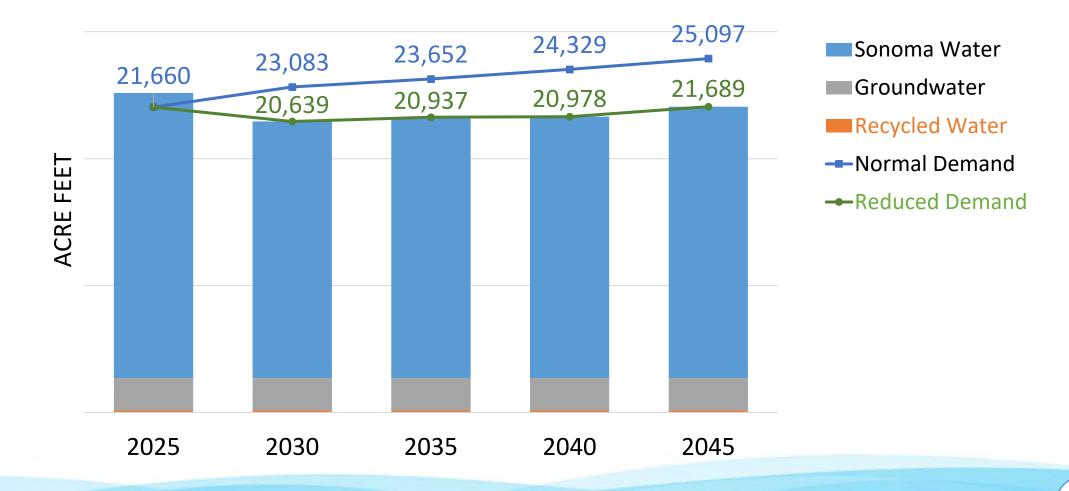
- Assume normal demand
- Hydrology like driest 5-yr period



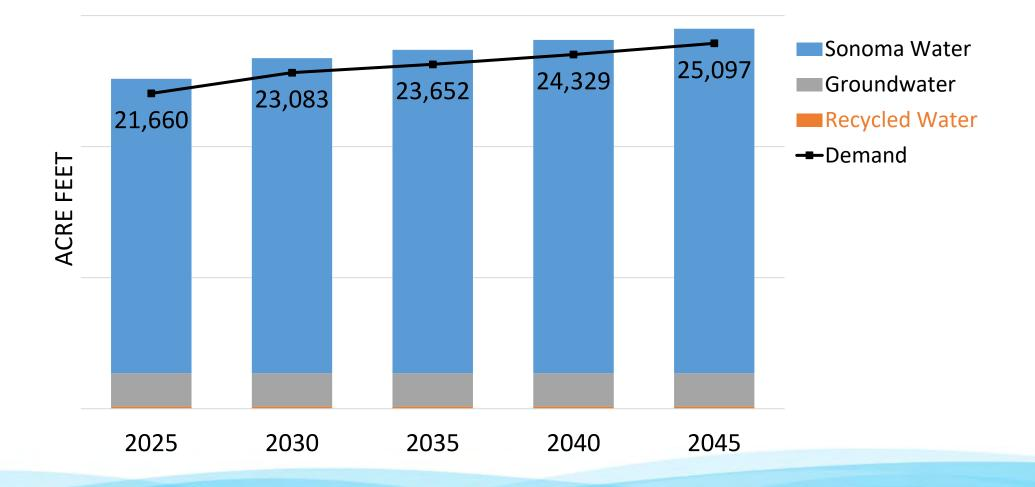
# Ch 7 Water Service Reliability 2025-2045 Normal Year



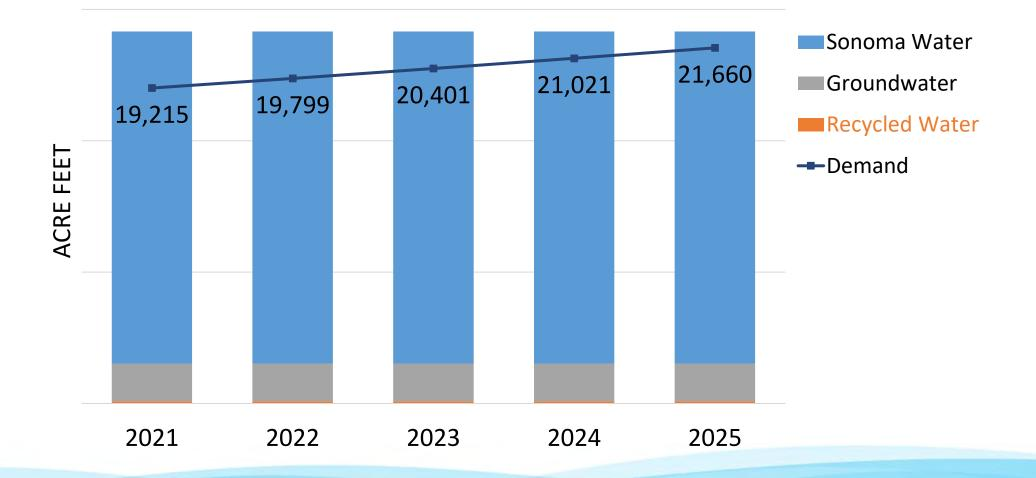
# Ch 7 Water Service Reliability 2025-2045 Single-Dry Year



# Ch 7 Water Service Reliability 2025-2045 Dry Five-Year Period



# Ch 7 Water Service Reliability 2021-2025 Drought Risk Assessment

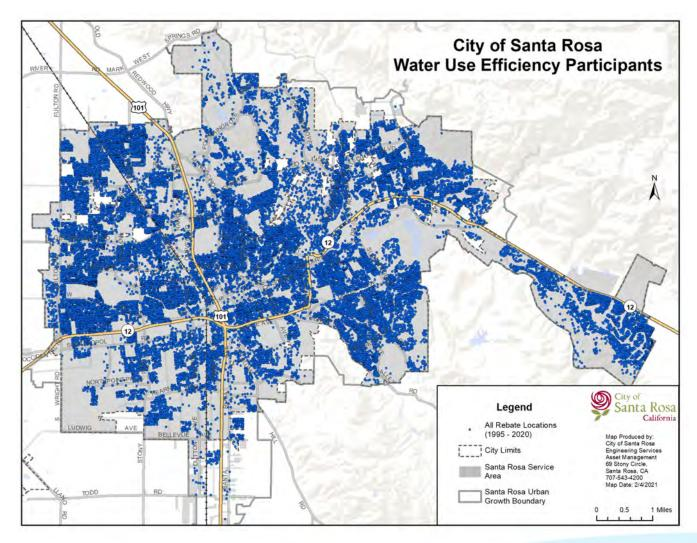


# Ch 9 Demand Management Measures

- ✓ Water waste prevention ordinance
- ✓ Metering
- $\checkmark$  Conservation pricing
- ✓ Public outreach & education
- ✓ Assessing & minimizing water loss
- ✓ Water conservation program coordination and staffing support



## Ch 9 Demand Management Measures



21

# 30 years of conservation staff and programs

21	<ul> <li>Million dollars invested</li> </ul>	
56,000	<ul> <li>Toilets replaced</li> </ul>	
3.5	Million square feet of turf converted	
9	<ul> <li>Types of rebate &amp; incentive programs</li> </ul>	
10	<ul> <li>Additional ways we help customers</li> </ul>	<b>water</b> smart
7,100	<ul> <li>Acre-feet per year sustained reduction</li> </ul>	
44	<ul> <li>Percent reduction in gross GPCD</li> </ul>	
14	<ul> <li>Percent reduction in total water use</li> </ul>	

FINAL REPORT | JUNE 2021

## 2020 Water Shortage Contingency Plan

City of Santa Rosa 2020 Water Shortage Contingency Plan



JOINTLY PREPARED BY



## What is a Water Shortage Contingency Plan?

Preparation for water shortages - required by law • Must be a "stand alone" document

- Defines shortage levels and corresponding actions
- Many new requirements for 2020
- Updated every five years

Response actions to reduce demand during shortages

- Outreach & education
- Customer service & assistance
- Prohibitions & restrictions
- Compliance & enforcement

## City Shortage Stages and Reduction Targets

Supply	Shortage	Reduction	Program
Shortage	Stage	Target	Туре
Up to 10%	Stage 1	10%	Voluntary
11 – 15%	Stage 2	15%	Mandatory
16 - 20%	Stage 3	20%	Mandatory
21 – 25%	Stage 4	25%	Mandatory
26 – 30%	Stage 5	30%	Mandatory
31 - 40%	Stage 6	40%	Mandatory
41 – 50%	Stage 7	50%	Mandatory
Over 50%	Stage 8	Over 50%	Mandatory

# City and State Shortage Stages

Supply Shortage	CITY	STATE	Supply Shortage	
up to 10%	Stage 1*	Stage 1*	up to 10%	
11-15%	Stage 2	Stage 2	up to 20%	
16-20%	Stage 3	Stage Z	up to 20%	
21-25%	Stage 4	Stage 3	up to 30%	
26-30%	Stage 5	Stage S	up to 30%	
31-40%	Stage 6	Stage 4	up to 40%	
41-50%	Stage 7	Stage 5	up to 50%	
Over 50%	Stage 8	Stage 6	over 50%	
* Stage 1 is voluntary				

## **Response Actions**

#### **Outreach & Education**

- Keeping everyone informed

#### **Customer Service & Assistance**

- Helping customers save water

#### **Operational Changes**

- Adjusting internally to shortages

#### **Restrictions & Prohibitions**

- Eliminating waste & minimizing non-essential uses



# Restrictions & Prohibitions

#### Water Waste Ordinance

- No runoff
- Leaks, breaks must be repaired

#### Stage 1

- Require shut-off nozzles for garden and utility hoses
- No washing hard surfaces with hose (unless required for public health)

#### Stage 2 – All previous and:

- No use of potable water for street cleaning
- Restaurants only serve water upon request

# Restrictions & Prohibitions

#### Stage 3 – All previous and:

- Limit irrigation to 8:00 pm to 6:00 am
- No pressure washing with potable water unless a variance is obtained

#### Stage 4 – All previous and:

No operating ornamental fountains and decorative water features

#### Stage 5 – All previous and:

- New construction must offset demand 1:1
- No filling new swimming pools and spas
- Require recycled water for construction dust control (if available and if filling station located within one-mile radius of site

# Restrictions & Prohibitions

#### Stage 6 – All previous and:

- New construction must offset new demand 2:1
- No installing water using landscape in new construction
- No filling or topping-off existing swimming pools and spas

#### Stage 7 – All previous and:

- New construction must offset new demand 3:1
- No installing, replanting water using landscape

#### Stage 8 – All previous and:

- New construction must offset new demand 4:1
- No landscape irrigation

## **Response Actions**

#### Water Shortage Charge

- Stages 2-8
- Structured to encourage conservation
- Partially bridges gap in revenue during water shortage emergencies
- Requires Council action to implement



## Proposed Water Shortage Charge (WSC)

Stage	Reduction Target	Water Shortage Charge
1	10%	no WSC
2	15%	5% of customer use rate
3	20%	7.5% of customer use rate
4	25%	10% of customer use rate
5	30%	15% of customer use rate
6	40%	25% of customer use rate
7	50%	35% of customer use rate
8	>50%	45% of customer use rate

## **Response Actions**

#### **Water Allocations**

- Stages 5 8
- Every water service
- Requires conservation
- Council action needed

#### **Excess Use Penalty**

- To enforce Water Allocations
- Council action needed



# Water Allocations Stages 5-8

Sector	Stage 5	Stage 6	Stage 7	Stage 8
Single-Family	40 gpcd + 2,000 gal/mo May-Oct	36 gpcd + 1,000 gal/mo May-Oct	32 gpcd	28 gpcd
Multi-family	40 gpcd + mod landscape May-Oct	36 gpcd + min landscape May-Oct	32 gpcd	28 gpcd
Commercial, Industrial, & Institutional	85% of previous 12 months use	80% of previous 12 months use	75% of previous 12 months use	70% of previous 12 months use
Irrigation	40% of $ET_o$	20% of $ET_o$	10% of $ET_o$	No allocation
Health & Safety	95% of previous 12 months use	90% of previous 12 months use	85% of previous 12 months use	80% of previous 12 months use
GPCD = Gallons per capita per day Eto = Net Evapotranspiration				

## **Proposed Excess Use Penalty**

To enforce Water Allocations in Stages 5 - 8

Entirely avoidable by all customers

Penalties to be used to

-offset costs due to water shortage emergency,

-rebuild reserves, and/or

-establish a rate stabilization fund.



## Proposed Excess Use Penalty

• Entirely avoidable by all customers

Stage	Shortage	101-150% use over Allocation	Over 150%
5	30%	10% of water rate with WSC	20%
6	40%	25% of water rate with WSC	50%
7	50%	40% of water rate with WSC	80%
8	>50%	50% of water rate with WSC	100%

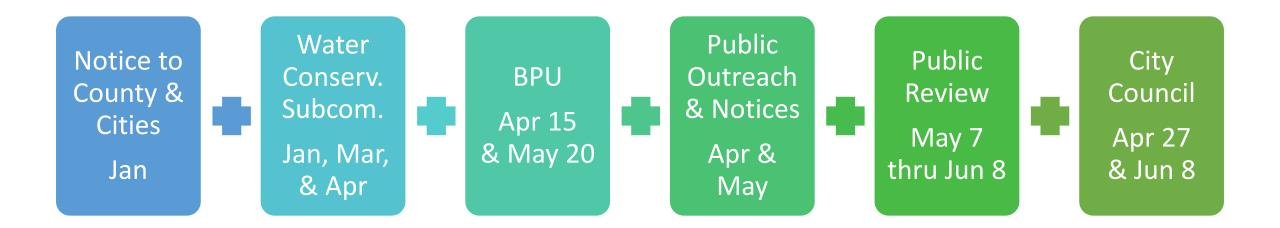
## **Response Actions**

#### **Compliance and Enforcement**

- Progressive approach
  - Alert customer to violation
  - Offer technical assistance
  - If needed, issue warning(s)
  - If needed, enforce with penalty



## UWMP and WSCP Public Participation



### srcity.org/UWMP

# Next Steps

- May 7 Publish draft UWMP & WSCP for public review & comment
- May 20 BPU: Consideration of UWMP & WSCP
- May 25 City Council: Public Hearing & Consideration of water rates (incl. Water Shortage Charge)
- Jun 8 City Council: Public Hearing & Consideration of UWMP & WSCP
- Jul 1 State submittal deadline



## **QUESTIONS?**