

Study Session: One-time Monies

Review of non-recurring revenues / one-time monies:

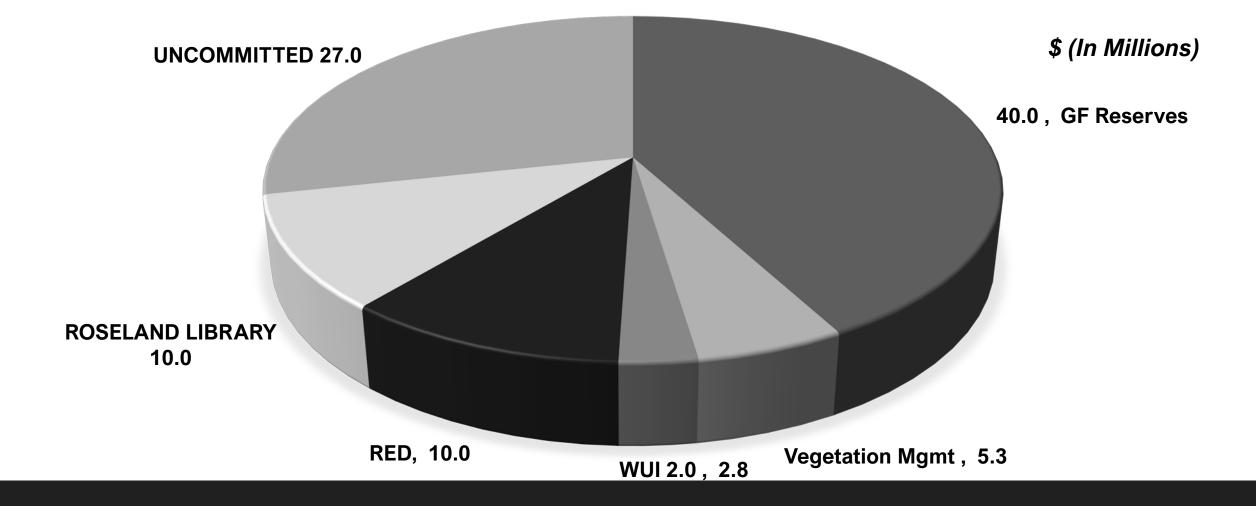
PG&E Settlement Funds: Overview of Existing Allocation

PG&E Settlement Funds: Potential Projects

American Rescue Plan Act (ARPA): Overview

Potential ARPA Projects: Community Assistance

Potential ARPA Projects: Infrastructure and Grants



PG&E Settlement Funds: \$95M

- \$48M Obligated (GF Reserves, Fire Resiliency Projects)
- \$20M Committed (RED Contribution, Roseland Library)
- \$27M Remaining Balance Uncommitted

PG&E Settlement Funds

- Assignments occur with the close of each fiscal year
- Settlement funds received as revenue recognized as onetime receipts and deducted from on-going revenues
- Settlement funds NOT appropriated will be assigned at fiscal year-end, and may be unofficially recognized as such; however, they will not be presented as such until the audited financial statements for FY 2020/21 are published

City of Santa Rosa Status of PG&E Settlement Funds (in millions)

Settlement Received	Date July 2020		mount 95.0
Current Obligations/Commitments GF Reserves (Fiscal Stability) Match County Commitment to RED Roseland Library Vegetation Management Wildland Resiliency/Response Strategic Plan		\$ \$ \$	(40.0) (10.0) (10.0) (5.25) (2.75)
Subtotal		\$	(68.0)
Total Uncomitted Settlement Funds		\$	27.0

Notes on Process:

- Assigments occur with the close of each Fiscal Year.
 Settlement funds received as revenue in the current FY, are
- deducted from revenue totals as recognized as one-time receipts.

Fire Recovery Projects: \$20M

	City Estimate	Notes
Hopper Avenue Corridor	\$6.0M	 Sidewalk Repair and Other Projects Requested by residents in public outreach meetings Did not fit within FEMA funded projects
Residential Street Repair	\$7.0M	 Focus on residential streets Total project cost as much as \$14M, remainder potentially from CDBG FEMA project denied; no decision issued on appeal
Re-Landscaping and Vegetation Restoration	\$7.0M	 Landscaping is not FEMA-eligible Work in Fountain grove area and six parks Projects include irrigation and other infrastructure to support vegetation

American Rescue Plan Act Funds

- What funds may and may not be used for
- Program spending considerations based on eligible uses
- Given temporary
 nature of funds,
 attempted alignment
 with temporary
 expenditures

\$17.1M received in FY 21

\$17.1M to be received in FY 22

All funds required to be spent by December 31, 2024

ARPA: Specific timing and spending requirements; consistent compliance and certification necessitated

- Revenue replacement for government services
- ✓ COVID-19 expenditures and/or negative economic impacts of COVID-19 for
 - Small business assistance
 - Industries that are hard hit
 - Economic-recovery specific
- Premium pay for essential workers (with income restrictions)
- ✓ Investments in water, sewer, and broadband infrastructure

- May not be used to directly or indirectly to offset tax reductions or in conjunction with other federal sources
- Funds cannot be deposited into pension fund system
- Must be spent and fully accounted for by December 31, 2024

ARPA Proposed Program Funding:

\$34,265,710

	Ci	ty of Santa Rosa	Tranc	he 1 (May 2021):	\$	17,183,718			
Project/Program Categories A. Public Health and Economic Impacts FY 2021-22 FY 2022-23 FY 2023-24 Tranche One Tranche Two Remaining Services to Address Homelessness \$ 4,154,313 \$ 4,000,000 3,980,000 Safe Parking \$ 1,000,000 \$ 1,000,000 Universal Basic Income \$ 480,000 \$ 480,000 Utility Bill Assistance \$ 1,900,000 Jobs Program \$ 500,000 \$ 500,000 Childcare Programs \$ 1,500,000 \$ 1,000,000 Secure Family Fund \$ 50,000 \$ 50,000 Expand Recreation Sensation Program \$ 105,000 \$ 105,000 Small Business Tenant Improvements \$ 500,000 Small Business Tenant Improvements \$ 500,000 C. Revenue Loss Projects funded from lost revenue \$ 1,306,397 D. Investments In Infrastructure Broadband Projects \$ 5,000,000 \$ 5,000,000 Total Projects and Programs \$ 16,995,710 \$ 12,635,000 \$ 4,635,000 34,265,71	Ar	nerican Rescue Plan Act (ARPA)	Tranc	he 2 (May 2022):	\$	17,183,718	-		
A. Public Health and Economic Impacts FY 2021-22 Tranche One Tranche Two Remaining Services to Address Homelessness \$ 4,154,313 \$ 4,000,000 \$ 3,980,000 Safe Parking \$ 1,000,000 \$ 1,000,000 Universal Basic Income \$ 480,000 \$ 480,000 Utility Bill Assistance Jobs Program \$ 500,000 \$ 500,000 Childcare Programs \$ 1,500,000 \$ 1,000,000 \$ 500,000 Expand Recreation Sensation Program \$ 105,000 \$ 50,000 \$ 50,000 Expand Recreation Sensation Program \$ 105,000 \$ 105,000 \$ 105,000 Small Business Tenant Improvements \$ 500,000 \$ 500,000 Childcare Program \$ 105,000 \$ 50,000 Expand Recreation Sensation Program \$ 105,000 \$ 500,000 Childcare Program \$ 105,000 \$ 500,000 Expand Recreation Sensation Program \$ 105,000 \$ 500,000 Small Business Tenant Improvements \$ 500,000 \$ 500,000 Childcare Program \$ 105,000 \$ 500,000 Small Business Tenant Improvements \$ 500,000 \$ 500,000 Small Business Tenant Improvements \$ 500,000 \$ 500,000 Total Projects and Programs \$ 1,306,397 D. Investments In Infrastructure Broadband Projects \$ 5,000,000 \$ 5,000,000 Total Projects and Programs \$ 16,995,710 \$ 12,635,000 \$ 4,635,000 34,265,71	Po	tential Project/Program Funding	ARP	A Funds Obligated	\$	34,367,435			
A. Public Health and Economic Impacts Tranche One Tranche Two Remaining Services to Address Homelessness \$ 4,154,313 \$ 4,000,000 3,980,000 3,980,000 1,000,000 1,000,000 1,000,000 1,000,000	Pr	oject/Program Categories							
Services to Address Homelessness \$ 4,154,313 \$ 4,000,000 3,980,000 Safe Parking \$ 1,000,000 \$ 1,000,000 Universal Basic Income \$ 480,000 \$ 480,000 Utility Bill Assistance \$ 1,900,000 \$ 500,000 Jobs Program \$ 500,000 \$ 500,000 Childcare Programs \$ 1,500,000 \$ 1,000,000 Secure Family Fund \$ 50,000 \$ 50,000 Expand Recreation Sensation Program \$ 105,000 \$ 105,000 Small Business Tenant Improvements \$ 500,000 \$ 500,000 Parklet Grants for Restaurants \$ 500,000 \$ 500,000 C. Revenue Loss Projects funded from lost revenue \$ 1,306,397 D. Investments In Infrastructure Broadband Projects \$ 5,000,000 Total Projects and Programs \$ 16,995,710 \$ 12,635,000 \$ 4,635,000				FY 2021-22		FY 2022-23		FY 2023-24	
Safe Parking \$ 1,000,000 \$ 1,000,000 Universal Basic Income \$ 480,000 \$ 480,000 Utility Bill Assistance \$ 1,900,000 \$ 500,000 Jobs Program \$ 500,000 \$ 500,000 Childcare Programs \$ 1,500,000 \$ 1,000,000 Secure Family Fund \$ 50,000 \$ 50,000 Secure Family Fund \$ 50,000 \$ 50,000 Expand Recreation Sensation Program \$ 105,000 \$ 105,000 Small Business Tenant Improvements \$ 500,000 \$ 500,000 Parklet Grants for Restaurants \$ 500,000 \$ 500,000 C. Revenue Loss Projects funded from lost revenue \$ 1,306,397 D. Investments In Infrastructure Broadband Projects \$ 5,000,000 \$ 5,000,000 Total Projects and Programs \$ 16,995,710 \$ 12,635,000 \$ 4,635,000 34,265,71	Α.	Public Health and Economic Impacts		Tranche One		Tranche Two		Remaining	
Universal Basic Income \$ 480,000 \$ 480,000 Utility Bill Assistance \$ 1,900,000 \$ 500,0		Services to Address Homelessness	\$	4,154,313	\$	4,000,000		3,980,000	
Utility Bill Assistance \$ 1,900,000 Jobs Program \$ 500,000 \$ 500,000 Childcare Programs \$ 1,500,000 \$ 1,000,000 500,000 Secure Family Fund \$ 50,000 \$ 50,000 50,000 Expand Recreation Sensation Program \$ 105,000 \$ 105,000 105,000 Small Business Tenant Improvements \$ 500,000 \$ 500,000 Parklet Grants for Restaurants \$ 500,000 \$ 500,000 C. Revenue Loss Projects funded from lost revenue \$ 1,306,397 D. Investments In Infrastructure Broadband Projects \$ 5,000,000 \$ 5,000,000 Total Projects and Programs \$ 16,995,710 \$ 12,635,000 \$ 4,635,000 34,265,71		Safe Parking	\$	1,000,000	\$	1,000,000			
Jobs Program \$ 500,000 \$ 500,000 Childcare Programs \$ 1,500,000 \$ 1,000,000 500,000 Secure Family Fund \$ 50,000 \$ 50,000 50,000 Expand Recreation Sensation Program \$ 105,000 \$ 105,000 105,000 Small Business Tenant Improvements \$ 500,000 \$ 500,000 Parklet Grants for Restaurants \$ 500,000 \$ 500,000 Small Business Tenant Improvements Tenant Improvements Tenant Improvement		Universal Basic Income	\$	480,000	\$	480,000			
Childcare Programs \$ 1,500,000 \$ 1,000,000 500,000 Secure Family Fund \$ 50,000 \$ 50,000 50,000 Expand Recreation Sensation Program \$ 105,000 \$ 105,000 105,000 Small Business Tenant Improvements \$ 500,000 \$ 500,000 Small Business Tenant Improvements \$ 500,000 Small Business Tenant Impro		Utility Bill Assistance	\$	1,900,000					
Secure Family Fund \$ 50,000 \$ 50,000 \$ 50,000 Expand Recreation Sensation Program \$ 105,000 \$ 105,000 \$ 105,000 Small Business Tenant Improvements \$ 500,000 \$ 500,000 Parklet Grants for Restaurants \$ 500,000 \$ 500,000 C. Revenue Loss Projects funded from lost revenue \$ 1,306,397 D. Investments In Infrastructure Broadband Projects \$ 5,000,000 \$ 5,000,000 Total Projects and Programs \$ 16,995,710 \$ 12,635,000 \$ 4,635,000 34,265,71		Jobs Program	\$	500,000	\$	500,000			
Expand Recreation Sensation Program \$ 105,000 \$ 105,000 \$ 105,000 \$ Small Business Tenant Improvements \$ 500,000 \$ 500,000 \$ Parklet Grants for Restaurants \$ 500,000 \$ 500,000 \$ 500,000 \$ C. Revenue Loss Projects funded from lost revenue \$ 1,306,397 \$ D. Investments In Infrastructure Broadband Projects \$ 5,000,000 \$ 5,000,000 \$ 5,000,000 \$ Total Projects and Programs \$ 16,995,710 \$ 12,635,000 \$ 4,635,000 \$ 34,265,71		Childcare Programs	\$	1,500,000	\$	1,000,000		500,000	
Small Business Tenant Improvements \$ 500,000 \$ 500,000 Parklet Grants for Restaurants \$ 500,000 C. Revenue Loss Projects funded from lost revenue 1,306,397 D. Investments In Infrastructure Broadband Projects 5,000,000 5,000,000 Total Projects and Programs 16,995,710 \$ 12,635,000 \$ 4,635,000 34,265,71		Secure Family Fund	\$	50,000	\$	50,000		50,000	
Parklet Grants for Restaurants \$ 500,000 C. Revenue Loss Projects funded from lost revenue \$ 1,306,397 D. Investments In Infrastructure Broadband Projects \$ 5,000,000 \$ 5,000,000 Total Projects and Programs \$ 16,995,710 \$ 12,635,000 \$ 4,635,000 34,265,71		Expand Recreation Sensation Program	\$	105,000	\$	105,000		105,000	
Parklet Grants for Restaurants \$ 500,000 C. Revenue Loss Projects funded from lost revenue \$ 1,306,397 D. Investments In Infrastructure Broadband Projects \$ 5,000,000 \$ 5,000,000 Total Projects and Programs \$ 16,995,710 \$ 12,635,000 \$ 4,635,000 34,265,71		Small Business Tenant Improvements	\$	500.000	\$	500.000			
Projects funded from lost revenue \$ 1,306,397 D. Investments In Infrastructure Broadband Projects \$ 5,000,000 \$ 5,000,000 Total Projects and Programs \$ 16,995,710 \$ 12,635,000 \$ 4,635,000 34,265,71		•		•	*				
Projects funded from lost revenue \$ 1,306,397 D. Investments In Infrastructure Broadband Projects \$ 5,000,000 \$ 5,000,000 Total Projects and Programs \$ 16,995,710 \$ 12,635,000 \$ 4,635,000 34,265,71	С	Revenue Loss							
Broadband Projects \$ 5,000,000 Total Projects and Programs \$ 16,995,710 \$ 12,635,000 \$ 4,635,000 34,265,71	Ο.		\$	1,306,397					
Total Projects and Programs \$ 16,995,710 \$ 12,635,000 \$ 4,635,000 34,265,71	D.	Investments In Infrastructure							
		Broadband Projects	\$	5,000,000	\$	5,000,000			
		Total Projects and Programs	\$	16,995,710	\$	12,635,000	\$	4,635,000	34,265,710
General Fund Budget Reduction \$ 5,460,710 \$ 4,000,000 \$ 3,980,000 13,440,71			-	•	-	•		•	•
		General Fund Budget Reduction	\$	5,460,710	\$	4,000,000	\$	3,980,000	13,440,710

ARPA Proposed Projects/Programs: \$17M

Total Community Assistance Programs: \$9.7M					
	City Estimate	Notes			
Homeless Assistance and Safe Parking	\$5.2M	 Replace GF contribution to Homeless Services and Affordable Housing with ARPA funds (\$4,154,313) Funding for 24/7 Safe Parking Program (\$1,000,000) 			
Family Programs	\$1.7M	 Childcare Programs (\$1,500,000) Expand Recreation Sensation (\$105,000) Secure Family Fund (\$50,000), increase from \$50,000 to \$100,000 			
Assistance To Families: Utility Bills, UBI, Jobs Program	\$2.9M	 UBI (100 families, \$400.00/mo for 1 year) = \$480,000 Jobs Program, \$500,000 Utility Bill Assistance, \$1,900,000 			

ARPA Proposed Projects/Programs: \$17M

Total Infrastructure and Grant Programs: \$7.3M						
	City Estimate	Notes				
Broadband Projects	\$5.0M					
Small Business Tenant Improvement Grants & Parklet Grants for Restaurants	\$1.0M	 Tenant Improvement Grants (\$500,000) Responds to businesses negatively affected by the COVID-19 pandemic Parklet Grants to restaurants (\$500,000) Addresses need for social distancing 				
Projects Funded through lost revenue	\$1.3M	 Lost revenue can fund a broad array of general City services Fund streetscape designs to address bike parking, street trees and vegetated planter strips 				

ARPA Reporting Requirements



1st Expenditure report due to Treasury:

August 31, 2021

ARPA expenditures from March 3, 2021, to July 31, 2021



Quarterly reporting thereafter, with next report due:

October 31, 2021



Only report on expenditures for that period

Do not need to report on proposed expenditures

Next Steps:

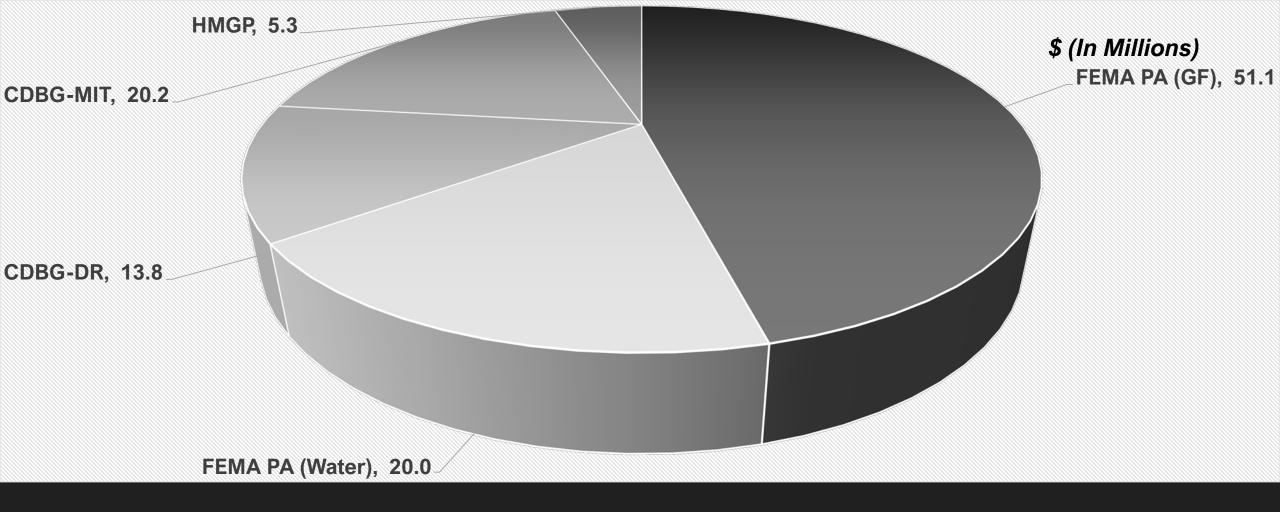
- Provide direction to staff
- With any proposed changes, we will return to Council with a revised spending plan for adoption (beginning of September)
- Submission of expenditure report no later than August 31 – report will indicate no expenditures incurred to date



APPENDICES:Federal Funding for Disaster Recovery

(FIRE RECOVERY & MITIGATION GRANTS): \$110.4M

COVID-19 PANDEMIC RESPONSE: \$41.7M



Fire Recovery and Mitigation Grants: \$110.4M

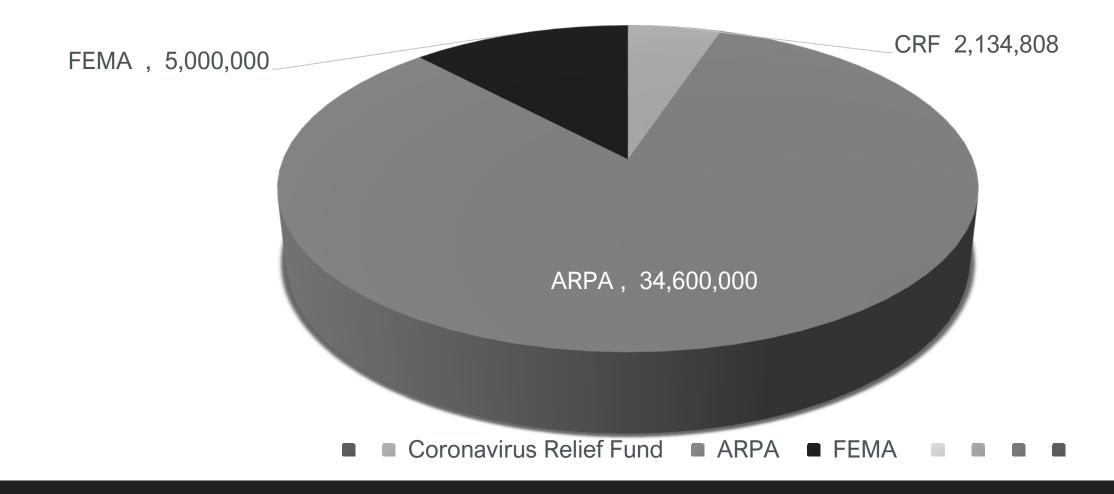
- Grant Projects for Fire Recovery or Mitigation
- City Draws Funds When Project Milestones Complete
- Revenues Received Only Upon Request From City

Project cost estimates = \$71.2M; Obligated amount = \$32.3M; Receipts to date = \$14.1M

FEMA Public Assistance Funds							
	Obligated Amount	City Estimate	Received	Notes			
Emergency Response	\$4.7	\$10.3	\$3.7	 General Fund and Water Fund response to Tubbs Fire Labor and Material costs for initial response (approx. through November) 			
RECOVERY PROJECTS: (General Fund)	\$15.4	\$41.7	\$4.7	 Permanent Recovery Projects City Budgets for Recovery Projects Revenue is Received Through Requests for Reimbursement at Key Project Milestones 			
RECOVERY PROJECTS: (Water Fund)	\$12.5	\$19.2	\$5.7	 Water-Related Permanent Recovery Projects 			

Project cost reimbursement: Total Allocation = \$39.3M

Disaster Grant Funds							
	Funding Source	Amount	Received	Notes			
CDBG - DR	State of CA HCD	\$13.8	\$0	 Funding for Disaster Recovery Infrastructure Projects State determines the amount available and makes awards to each agency Project-specific funding, subject to HUD and HCD guidelines Project cost > allotment is borne by the City 			
CDBG - MIT	State of CA HCD	\$20.2	\$0	 Funding for Resilient Infrastructure Projects. Same requirements as CDBG-DR enumerated above 			
Hazard Mitigation Grant Program (HMGP)	FEMA and CalOES	\$5.3	\$0.1	 Project costs through Request for Reimbursement process Costs > project award is borne by the City 			



COVID-19 Response: \$41.7M

- FEMA PA (Response, PPE, Non-Congregate Sheltering)
- American Rescue Plan Act (ARPA)
- Coronavirus Relief Fund (CRF), CARES Act for Response

FUNDING FOR COVID-19 RESPONSE = \$41.7M

FUNDS BY DIRECT ALLOCATION						
	FUNDING SOURCE	ALLOCATION	COLLECTED	NOTES		
Coronavirus Relief Funds	CARES Act via State Coronavirus Relief Fund	\$2.1	\$2.1	 Emergency Response from March – June 2020 Freed-up reserves to be used toward Child Care Program 		
American Rescue Plan Act ("ARPA")	United States Department of the Treasury ("Treasury")	\$34.6	\$17.3	 Issued directly from Treasury Two (2) tranches: May 2021 and May 2022 Specific Eligibility & Ineligible Uses Quarterly Reporting beginning in Fall 2021 		
FEMA PA	FEMA	\$5		 PA Project not-yet obligated by FEMA Supplement to CRF Funds Largest Expense is Non-Congregate Sheltering (Sandman Hotel) 		