

Study Session: One-time Monies

Jan Mazyck, Chief Financial Officer July 13, 2021

Review of non-recurring revenues, i.e., one-time monies:

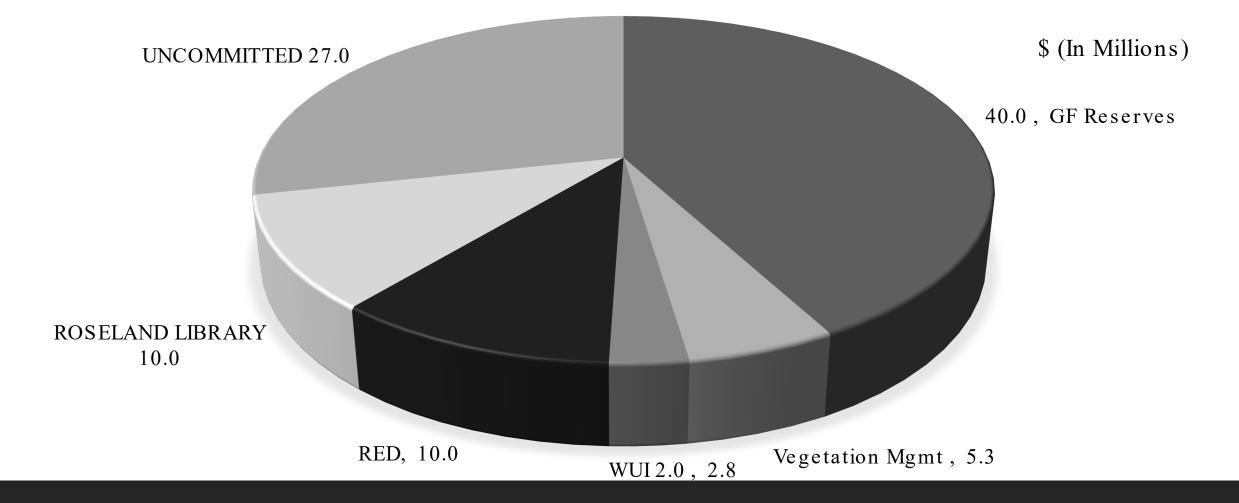
PG&E Settlement Funds: Overview of Existing Allocation

PG&E Settlement Funds: Potential Projects

American Rescue Plan Act (ARPA): Overview

Potential ARPA Projects: Community Assistance

Potential ARPA Projects: Infrastructure and Grants



PG&E Settlement Funds: \$95M

- \$48MObligated (GF Reserves, Fire Resiliency Projects)
- \$20M Committed (RED Contribution, Roseland Library)
- \$27M Remaining Balance Uncommitted

PG&E Settlement Funds

- Assignments occur with the close of each fiscal year
- Settlement funds received as revenue recognized as onetime receipts and deducted from on-going revenues
- Settlement funds NOT appropriated will be assigned at fiscal year-end, and may be unofficially recognized as such; however, they will not be presented as such until the audited financial statements for FY 2020/21 are published

City of Santa Rosa					
Status of PG&E Settlement Funds					
(in millions)					
	Date	Amount			
Settlement Received	July 2020				
Settlement Received	July 2020	ψ / 5.0			
Cument Obligations/Commitments					
Current Obligations/Commitments		¢ (10.0)			
GF Reserves (Fiscal Stability)		\$ (40.0)			
Match County Commitment to RED		\$ (10.0)			
Roseland Library \$ (10.0)					
Vegetation Management \$ (5.25					
Wildland Resiliency/Response Strategic Plan		\$ (2.75)			
		ф (<u>со</u> о)			
Subtotal		\$ (68.0)			
Total Uncomitted Settlement Funds		\$ 27.0			
Total Oncommed Settlement Funds		ψ 27.0			
Notes on Process:					
~ Assigments occur with the close of each Fiscal Year.					
Settlement funds received as revenue in the current FY, are					
\sim deducted from revenue totals as recognized as one-time receipts.					

Fire Recovery Projects: \$20M

	City Estimate	Notes
Hopper Avenue Corridor	\$6.0M	 Sidewalk Repair and Other Projects Requested by residents in public outreach meetings Did not fit within FEMA funded projects
Residential Street Repair	\$7.0M	 Focus on residential streets Total project cost as much as \$14M, remainder potentially from CDBG FEMA project denied; no decision issued on appeal
Re-Landscaping and Vegetation Restoration	\$7.0M	 Landscaping is not FEMA-eligible Work in Fountain grove area and six parks Projects include irrigation and other infrastructure to support vegetation

American Rescue Plan Act Funds

- What funds may and may not be used for
- Program spending considerations based on eligible uses
- Given temporary nature of funds, attempted alignment with temporary expenditures

\$17.1M received in FY21

\$17.1M to be received in FY 22

All funds required to be spent by December 31, 2024

ARPA: Specific timing and spending requirements; consistent compliance and certification necessitated

- Revenue replacement for government services
- COVID-19 expenditures and/or negative economic impacts of COVID-19 for
 - Small business assistance
 - Industries that are hard hit
 - Economic-recovery specific
- Premium pay for essential workers (with income restrictions)
- Investments in water, sewer, and broadband infrastructure

- May not be used to directly or indirectly to offset tax reductions or in conjunction with other federal sources
- Funds cannot be deposited into pension fund system
- Must be spent and fully accounted for by December 31, 2024

ARPA	
Proposed	
Program	
Funding:	

\$34,265,710

	· • •	\$ ¢	17,183,718 17 183 718		
		\$	34,367,435		
	FY 2021-22		FY 2022-23	FY 2023-24	
	Tranche One		Tranche Two	Remaining	
\$	4 154 313	\$	4 000 000	3 980 000	
\$	1,000,000	\$	1,000,000	0,000,000	
\$	480,000	\$	480,000		
\$	· · ·	•	500.000		
	•		•	500 000	
	· ·	\$ ¢			
	•	э \$			
· •	100,000	¥	,	100,000	
\$	500,000	\$	500,000		
\$	500,000				
\$	1,306,397				
\$	5,000,000	\$	5,000,000		
\$	16,995,710	\$	12,635,000	\$ 4,635,000	34,265,710
on \$	5.460.710	\$	4.000.000	\$ 3.980.000	13,440,710
	Tr 	\$ 4,154,313 5 1,000,000 5 480,000 5 1,900,000 5 500,000 5 50,000 5 50,000 5 500,000 5	Tranche 2 (May 2022): \$ ARPA Funds Obligated \$ FY 2021-22 Tranche One \$ \$ 4,154,313 \$ \$ 4,154,313 \$ \$ 1,000,000 \$ \$ 1,000,000 \$ \$ 1,900,000 \$ \$ 500,000 \$ \$ 500,000 \$ \$ 500,000 \$ \$ 500,000 \$ \$ 500,000 \$ \$ 500,000 \$ \$ 500,000 \$ \$ 500,000 \$ \$ 500,000 \$ \$ 5,000,000 \$ \$ 5,000,000 \$ \$ 5,000,000 \$ \$ 5,000,000 \$	Tranche 2 (May 2022): \$ 17,183,718 ARPA Funds Obligated \$ 34,367,435 FY 2021-22 Tranche One FY 2022-23 Tranche Two \$ 4,154,313 \$ 4,000,000 \$ 1,000,000 \$ 1,000,000 \$ 480,000 \$ 1,000,000 \$ 1,900,000 \$ 500,000 \$ 1,500,000 \$ 500,000 \$ 1,500,000 \$ 500,000 \$ 1,500,000 \$ 500,000 \$ 500,000 \$ 500,000 \$ 500,000 \$ 500,000 \$ 500,000 \$ 500,000 \$ 500,000 \$ 500,000 \$ 5,000,000 \$ 5,000,000 \$ 5,000,000 \$ 5,000,000 \$ 5,000,000 \$ 5,000,000 \$ 5,000,000 \$ 5,000,000 \$ 16,995,710 12,635,000 <td>Tranche 2 (May 2022): \$ 17,183,718 ARPA Funds Obligated \$ 34,367,435 FY 2021-22 FY 2022-23 FY 2023-24 Tranche One Tranche Two Remaining \$ 4,154,313 \$ 4,000,000 3,980,000 \$ 1,000,000 \$ 1,000,000 \$ 3,980,000 \$ 480,000 \$ 480,000 \$ 500,000 \$ \$ 1,900,000 \$ 500,000 \$ 500,000 \$ 500,000 \$ \$ 500,000 \$ \$ 500,000 \$ \$ 500,000 \$ \$ 500,000 \$ \$ 105,000 \$ 500,000 \$ \$ 500,000 \$ \$ 500,000 \$ \$ 4,635,000 \$ 4,635,000 \$ 4,635,000 \$ 4,635,000 \$ 4,635,000 \$ 4,635,000 \$ 4,635,000 \$ 4,635,000 \$ 4,635,000 \$ 4,635,000 \$ 4,635,000 \$ 4,635,000 \$ 1,2,635,000 \$ 4,635,000<!--</td--></td>	Tranche 2 (May 2022): \$ 17,183,718 ARPA Funds Obligated \$ 34,367,435 FY 2021-22 FY 2022-23 FY 2023-24 Tranche One Tranche Two Remaining \$ 4,154,313 \$ 4,000,000 3,980,000 \$ 1,000,000 \$ 1,000,000 \$ 3,980,000 \$ 480,000 \$ 480,000 \$ 500,000 \$ \$ 1,900,000 \$ 500,000 \$ 500,000 \$ 500,000 \$ \$ 500,000 \$ \$ 500,000 \$ \$ 500,000 \$ \$ 500,000 \$ \$ 105,000 \$ 500,000 \$ \$ 500,000 \$ \$ 500,000 \$ \$ 4,635,000 \$ 4,635,000 \$ 4,635,000 \$ 4,635,000 \$ 4,635,000 \$ 4,635,000 \$ 4,635,000 \$ 4,635,000 \$ 4,635,000 \$ 4,635,000 \$ 4,635,000 \$ 4,635,000 \$ 1,2,635,000 \$ 4,635,000 </td

ARPA Proposed Projects/Programs: \$17M

Total Community Assistance Programs: \$9.7M				
	City Estimate	Notes		
Homeless Assistance and Safe Parking	\$5.2M	 Replace GF contribution to Homeless Services and Affordable Housing with ARPA funds (\$4,154,313) Funding for 24/7 Safe Parking Program (\$1,000,000) 		
Family Programs	\$1.7M	 Childcare Programs (\$1,500,000) Expand Recreation Sensation (\$105,000) Secure Family Fund (\$50,000), increase from \$50,000 to \$100,000 		
Assistance To Families: Utility Bills, UBI, Jobs Program	\$2.9M	 UBI (100 families, \$400.00/mo for 1 year) = \$480,000 Jobs Program, \$500,000 Utility Bill Assistance, \$1,900,000 		

ARPA Proposed Projects/Programs: \$17M

Total Infrastructure and Grant Programs: \$7.3M				
	City Estimate Notes			
Broadband Projects	\$5.0M			
Small Business Tenant Improvement Grants & Parklet Grants for Restaurants	\$1.0M	 Tenant Improvement Grants (\$500,000) Responds to businesses negatively affected by the COVID-19 pandemic Parklet Grants to restaurants (\$500,000) Addresses need for social distancing 		
Projects Funded through lost revenue	\$1.3M	 Lost revenue can fund a broad array of general City services Fund streetscape designs to address bike parking, street trees and vegetated planter strips 		


ARPA Reporting Requirements



1st Expenditure report due to Treasury:

August 31, 2021

ARPA expenditures from March 3, 2021, to July 31, 2021



Quarterly reporting thereafter, with next report due:

October 31, 2021



Only report on expenditures for that period

Do not need to report on proposed expenditures

Next Steps:

- Provide direction to staff
- With any proposed changes, we will return to Council with a revised spending plan for adoption (beginning of September)
- Submission of expenditure report no later than August 31 – report will indicate no expenditures incurred to date



APPENDICES

- PGE SUMMARY OF REQUESTS
- BY CATEGORY

PGE Community Requests:

Project Summary

Project Category	Cost Estimate
Wildfire Resiliency	\$85,305,000
Infrastructure	\$128,636,000
Burn Area Unmet Needs	\$79,400,000
Restore General Fund Reserves	\$30,000,000
Other Projects	\$32,000,000
City-Controlled Projects	\$355,341,000
Regional Projects	\$121,000,000
Total One-time Project Costs	\$476,341,000
New Fire Station Staffing (Ongoing)	\$4,600,000/year

Wildfire Resiliency

Project	Cost Estimate
Comprehensive Five-Year Vegetation Management Prog.	5,250,000
Wildland Resiliency and Response Strategic Plan	2,750,000
Rebuild and Relocate Fire Station 5	15,000,000
Move Two (2) and Add Two (2) Fire Stations	60,000,000
(Additional Staffing \$4.6M/year)	
Additional Apparatus for New Fire Stations	2,305,000
Subtotal One-Time Wildland Resiliency Projects	\$85,305,000

Infrastructure: City and Regional

Project Description	Cost Estimate
City-Controlled Projects	
Build "Hot" EOC	550,000
Evacuation Equipment	650,000
Radio Infrastructure (Non-fire & Water Enterprise)	3,206,000
Traffic Signalization	10,230,000
Fire Flow Facility Improvements	26,100,000
Improve Evacuation Routes from WUI	88,000,000
Subtotal One-Time Infrastructure Projects	\$128,736,000
Projects w/ Other Agency Involvement	
Underground Utilities in WUI	21,000,000
Improve Evacuation Routes from WUI area	100,000,000
Subtotal Regional Projects	\$249,736,000

Burn Areas: Unmet Needs

GF Reserves Replenished: \$40M

Project	Cost Estimate
Fire Burn Area Unmet Needs	
FEMA Public Assistance Local Match	1,100,000
Sidewalk Repair (FEMA PA Project) – damaged areas only	4,100,000
Sidewalk Repair – replace all sidewalks, damaged and not	45,200,000
FEMA Potential Ineligible Costs	5,000,000
Pavement Repair (FEMA PA Project)	24,000,000
Subtotal Fire Burn Area Unmet Needs	\$79,400,000
Fiscal Sustainability	
Restore General Fund Reserves	\$30,000,000
Additional Projects	
Housing Downtown	10,000,000
SE Greenway Land Acquisition	12,000,000
Roseland Library	10,000,000
Subtotal Other	\$32,000,000

PGE Funds

Staff Requests



PG&E Settlement funds = \$95M

PG&E Settlement	95,000,000		
General Fund Reserves Vegetation Management Wildland Resiliency and Response WUI 2.0 Roseland Library Renewal Enterprise District	2,750,000 10,000,000	Appropriated FY 20/21 Appropriated FY 20/21 Council committed on 2/19/21 Council committed on 2/19/21	

68,000,000

Remaining Funds 27,000,000

PG&E Settlement funds Staff Requests

Fire Dept.

- \$1.5M Two Type 1 Fire Engines (front line equipment)
- \$190K Transition Fire Inspection database
- \$4M Capital Fleet Replacement Funding Program, Initial Investment
- \$15M Fire Station Relocation or New Construction (per Station)
- \$1.4M "Hot" EOC

PG&E Settlement funds Staff Requests

Recreation and Community Engagement

- \$150K Community Empowerment
- \$105K Expand "Recreation Sensation"
- \$120K Expand Park Monitor Programs

Planning and Economic Development

- \$80K Enhanced Infrastructure Finance District, one-time
- \$425-545K Government Center/P3, one-time
- \$232K Professional Services (Building & Engineering)
- \$240K City Planner Limited Term 2 years
- \$50K Renewal Enterprise Fund one-time Member Assessment
- \$600K Mendocino Avenue/SR Avenue Specific Plan
- \$900K Public Records Management Upgrade

PG&E Settlement fund Staff Requests

Transportation and Public Works

- \$100K Transit Radio System Upgrade (adding to Police System)
- \$500K Evacuation Bus
- \$150K Evacuation Equipment (Streets)
- \$14M Hearn Avenue Interchange
- \$6M SRJC Bicycle & Pedestrian Overcrossing
- \$10.2M Fiber backbone, Signalization Improvements & CCTV (eastside)
- \$7M Tubbs Fire Pavement Rehabilitation
- \$6M Hopper Avenue Sidewalk & Landscape Rehabilitation
- \$5M FEMA Ineligible Landscape Restoration
- \$10M Energy Audit and Microgrid Recommendation Implementation

ARPA FUNDS

Staff Requests



APPENDICES

- ARPA FUNDING OBJECTIVES SUMMARY
- ARPA FUNDING REQUESTS: VARIOUS

The Coronavirus State and Local Fiscal Recovery Funds provide a substantial infusion of resources to help turn the tide on the pandemic, address its economic fallout, and lay the foundation for a strong and equitable recovery.

FUNDING OBJECTIVES

Treasury is launching this much-needed relief to:

- Support urgent COVID-19 response efforts to continue to decrease spread of the virus and bring the pandemic under control
- Replace lost revenue for eligible state, local, territorial, and Tribal governments to strengthen support for vital public services and help retain jobs
- Support immediate economic stabilization for households and businesses
- Address systemic public health and economic challenges that have contributed to the inequal impact of the pandemic

The Coronavirus State and Local Fiscal Recovery Funds provide substantial flexibility for each government to meet local needs—including support for households, small businesses, impacted industries, essential workers, and the communities hardest hit by the crisis. These funds can also be used to make necessary investments in water, sewer, and broadband infrastructure.

Concurrent with this program launch, Treasury has published an <u>Interim Final Rule</u> that implements the provisions of this program. https://home.treasury.gov/policy-issues/coronavirus/assistance-for-state-local-and-tribal-governments/state-and-local-fiscal-recovery-funds

ARPA funds Staff Requests

General Fund Major Revenue Loss due to Pandemic

- \$4.5M Recreation revenue
 - FY19/20 loss \$1.2M
 - FY 20/21 loss estimate \$2.4M
 - FY 21/22 loss estimate \$927K
- \$3.9M Transient Occupancy Tax revenue
 - FY 19/20 loss \$691K
 - FY 20/21 loss estimate \$2.25M
 - FY 21/22 loss estimate \$1M
- \$1.5M Parking Violation revenue (General fund)
 - FY 19/20 loss \$183K
 - FY 20/21 loss estimate \$912K
 - FY 21/22 loss estimate \$412K

ARPA funds Staff Requests

Citywide Revenue Loss due to Pandemic

- \$6.3M Parking Garage and Meter revenue (Parking fund)
 - FY 19/20 loss \$1.3M
 - FY 20/21 loss estimate \$2.8M
 - FY 21/22 loss estimate \$2.2M
- \$200K Santa Rosa Tourism BIA fund
 - FY 19/20 no loss
 - FY 20/21 loss estimate \$150K
 - FY 21/22 loss estimate \$50K

ARPA funds Staff Requests

City Manager's Office/Homeless Services

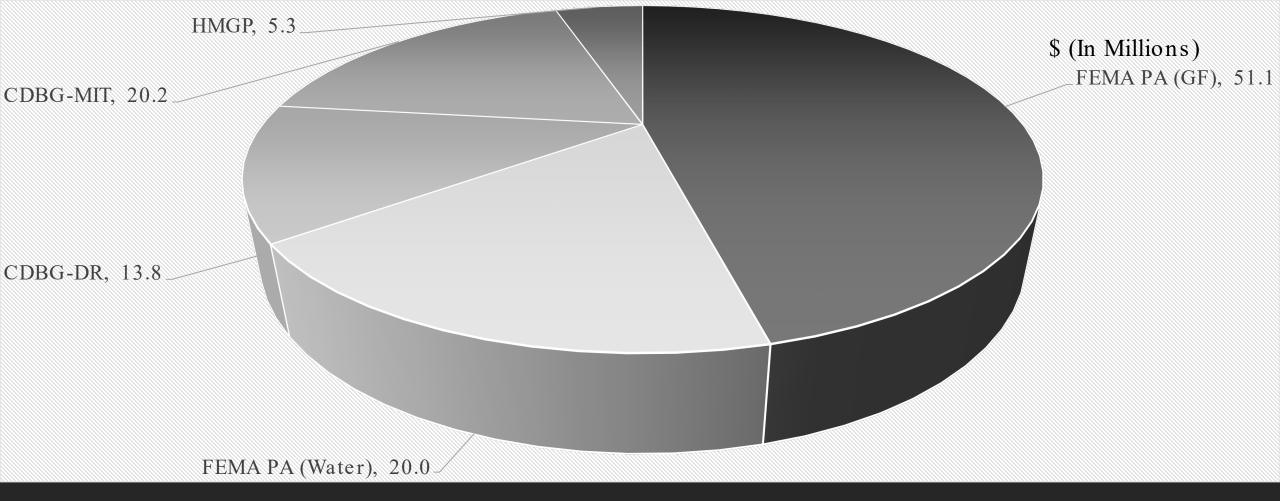
• \$315K Safe Parking Program

Transportation and Public Works

- \$12.4M Citywide HVAC Replacement/Upgrade
- \$10M Fiber backbone, Signalization Improvements & CCTV (westside)
- \$6.5M Citywide Park, Playground & Ballfield Improvements
- \$10M Energy Audit and Microgrid Recommendation Implementation

APPENDICES: Federal Funding for Disaster Recovery

- (FIRE RECOVERY & MITIGATION GRANTS): \$110.4M
- COVID-19 PANDEMIC RESPONSE: \$41.7M



Fire Recovery and Mitigation Grants: \$110.4M

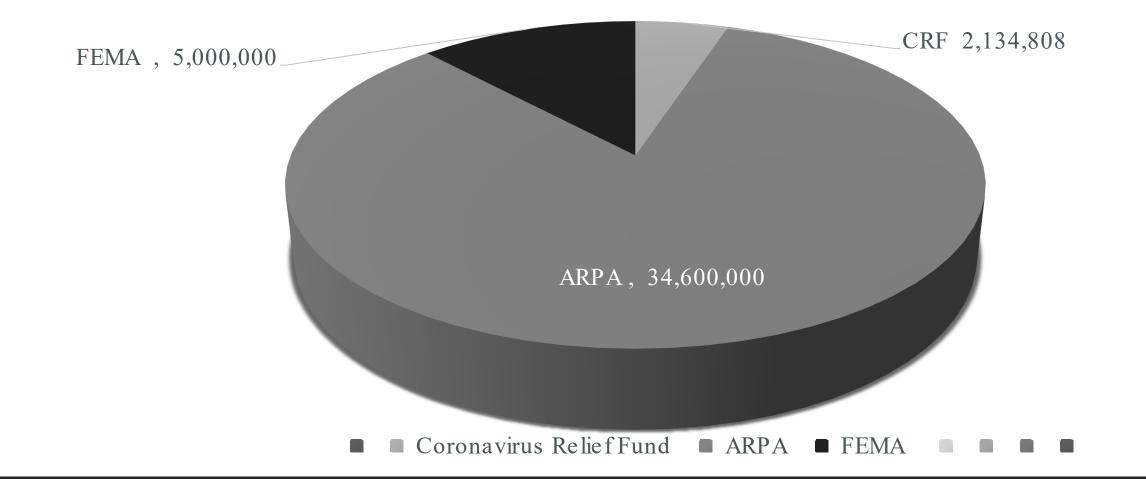
- Grant Projects for Fire Recovery or Mitigation
- City Draws Funds When Project Milestones Complete
- Revenues Received Only Upon Request From City

Project cost estimates = \$71.2M; Obligated amount = \$32.3M; Receipts to date = \$14.1M

FEMA Public Assistance Funds					
	Obligated Amount	City Estimate	Received	Notes	
Emergency Response	\$4.7	\$10.3	\$3.7	 General Fund and Water Fund response to Tubbs Fire Labor and Material costs for initial response (approx. through November) 	
RECOVERY PROJECTS: (General Fund)	\$15.4	\$41.7	\$4.7	 Permanent Recovery Projects City Budgets for Recovery Projects Revenue is Received Through Requests for Reimbursement at Key Project Milestones 	
RECOVERY PROJECTS: (Water Fund)	\$12.5	\$19.2	\$5.7	 Water-Related Permanent Recovery Projects 	

Project cost reimbursement: Total Allocation = \$39.3M

Disaster Grant Funds							
	Funding Source	Amount	Received	Notes			
CDBG - DR	State of CA HCD	\$13.8	\$0	 Funding for Disaster Recovery Infrastructure Projects State determines the amount available and makes awards to each agency Project-specific funding, subject to HUD and HCD guidelines Project cost > allotment is borne by the City 			
CDBG - MIT	State of CA HCD	\$20.2	\$0	 Funding for Resilient Infrastructure Projects. Same requirements as CDBG-DR enumerated above 			
Hazard Mitigation Grant Program (HMGP)	FEMA and CalOES	\$5.3	\$0.1	 Project costs through Request for Reimbursement process Costs > project award is borne by the City 			



COVID-19 Response : \$41.7M

- FEMA PA (Response, PPE, Non-Congregate Sheltering)
- American Rescue Plan Act (ARPA)
- Coronavirus Relief Fund (CRF), CARES Act for Response

FUNDING FOR COVID-19 RESPONSE = \$41.7M

FUNDS BY DIRECT ALLOCATION						
	FUNDING SOURCE	ALLOCATION	COLLECTED	NOTES		
Coronavirus Relief Funds	CARES Act via State Coronavirus Relief Fund	\$2.1	\$2.1	 Emergency Response from March – June 2020 Freed-up reserves to be used toward Child Care Program 		
American Rescue Plan Act ("ARPA")	United States Department of the Treasury ("Treasury")	\$34.6	\$17.3	 Issued directly from Treasury Two (2) tranches: May 2021 and May 2022 Specific Eligibility & Ineligible Uses Quarterly Reporting beginning in Fall 2021 		
FEMA PA	FEMA	\$5		 PA Project not-yet obligated by FEMA Supplement to CRF Funds Largest Expense is Non- Congregate Sheltering (Sandman Hotel) 		