SANTA ROSA FIRE STATION 5 RESILIENCY & RELOCATION

200 E STREET, SANTA ROSA, CA 95404

PROJECT:

PLANNING

PACKAGE

SANTA ROSA

FIRE STATION 5

RESILIENCY &

RELOCATION

1400 FOUNTAINGROVE

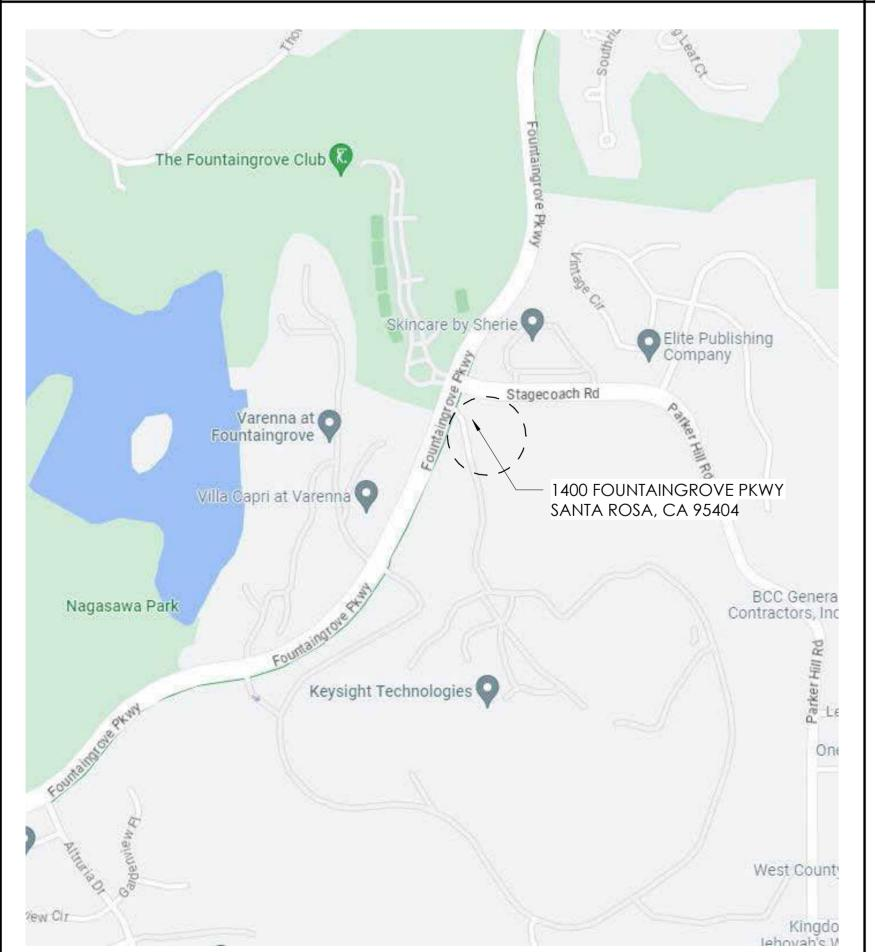
PARKWAY

SANTA ROSA, CA 95404

1400 FOUNTAINGROVE PARKWAY, SANTA ROSA, CA 95404



LOCATION MAP VICINITY MAP





1400 FOUNTAINGROVE PARKWAY SANTA ROSA, CA 95404 ASSESSOR'S PARCEL NO. LISA WELSH, CITY OF SANTA ROSA 69 STONY CIRCLE SANTA ROSA, CA 95401 P: 707.543.3909 E: LWELSH@SRCITY.ORG **GOVERNING CODES:** 2022 CMC 2022 CEC 2022 CPC 2022 CALIFORNIA GREEN BUILDING STANDARDS

PROJECT DATA

CONSTRUCT A NEW ONE-STORY FIRE STATION, **SCOPE OF WORK:** INCLUDING AN APPARATUS BAY, WITH ASSOCIATED SUPPORT AREAS

OCCUPANCY GROUP: V-B SPRINKLERED **CONSTRUCTION TYPE:**

8,744 S.F. **ACTUAL BLDG AREA:**

23,000 S.F. **SITE AREA:** (0.53 ACRES)

Parking Required: Public: No Requirement

Public Parking:

LEGAL DESCRIPTION

PARCEL: 173-670-035 LEGAL DESCRIPTION

A REGISTERED CALIFORNIA ARCHITECT, CIVIL OR STRUCTURAL ENGINEER SHALI OBSERVE THE WORK OF CONSTRUCTION AND SUBMIT AFFIDAVITS ATTESTING TO

PROJECT TEAM

ARCHITECTURE COAR DESIGN GROUP 200 E STREET SANTA ROSA, CA 95404

Contact: Jeff Katz, AIA jeff@coargroup.com

MECHANICAL

(916) 851-3500

CAPITAL ENGINEERING 11020 SUN CENTER DR.

Contact: Igbal Shahi

RANCHO CORDOVA, CA 95670

ishahi@capital-engineering.com

STRUCTURAL

1212 FOURTH STREET SUITE Z SANTA ROSA, CA 95404 (707) 526-0992 EXT. 120 Contact: Luke Wilson, SE LEED AP lukew@zfa.com

NUMBER OF STORIES:

MAX BUILDING HEIGHT:

Accessible Parking Spaces: Standard Parking Spaces:

<u>PLUMBING</u>

CAPITAL ENGINEERING 11020 SUN CENTER DR. RANCHO CORDOVA, CA 95670 (619) 698-9177 / (619) 698-9178 (FAX) (916) 851-3500 Contact: Iabal Shahi ishahi@capital-engineering.com

ELECTRICAL

O'MAHONEY & MYER 4340 REDWOOD HIGHWAY #245 SAN RAFAEL, CA 94903 (415) 492-0420 EXT. 112 Contact: Pieter Colenbrander, PE pcolenbrander@ommconsulting.com

<u>LANDSCAPE</u>

QUADRIGA 1212 4TH ST. STUDIO K SANTA ROSA, CA 95404 (707) 508-4483 Contact: CHRISTINE TALBOT, PLA ASLA christine@quadriga-inc.com

> NOT FOR CONSTRUCTION

> > 221003

TITLE SHEET -

PLANNING

PROJECT NUMBER:

SHEET TITLE:

SHEET INDEX

Description

T-1.1 SITE PHOTOGRAPHS

LANDSCAPE PLAN A1.0 NEIGHBORHOOD CONTEXT MAP A1.1 SITE PLAN

A2.0 FLOOR PLAN EXTERIOR ELEVATIONS A3.2 EXTERIOR ELEVATIONS

BUILDING & EXISTING SITE SECTIONS

A5.0 3D VIEW - EXTERIOR



COar

200 E STREET, SANTA ROSA, CA 95404 619.698.9177 | www.coargroup.com

(CONSULTANT LOGO)

PROJECT:

SANTA ROSA
FIRE STATION 5
RESILIENCY &
RELOCATION

1400 Fountaingrove Parkway Santa Rosa, CA 95404



DESCRIPTION:

DESCRIPTION 1 1/11/22

NOT FOR CONSTRUCTION

PROJECT NUMBER: 221003

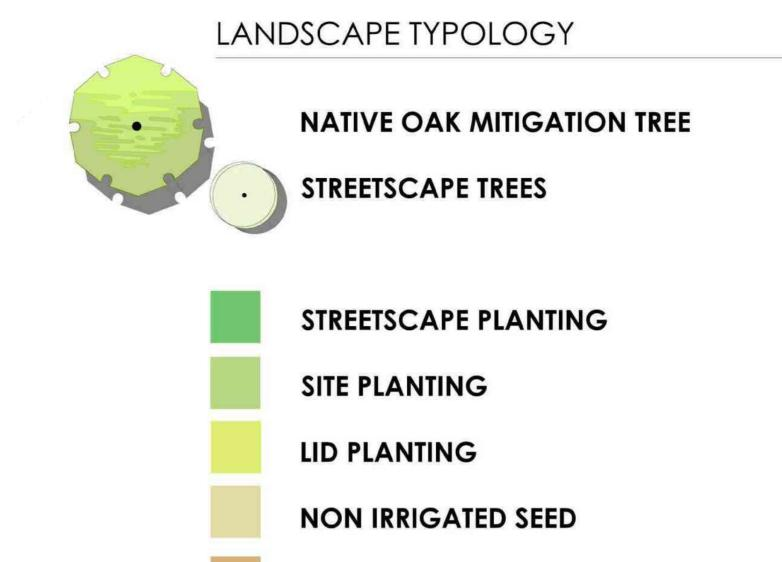
HEET TITLE:

SITE PHOTOGRAPHS SHEET

SHEET NUMBER:

T-1.1





COBBLE/BOULDER- from site



200 E STREET, SANTA ROSA, CA 95404 619.698.9177 | www.coargroup.com

PROJECT:

Santa Rosa FIRE STATION 5 RESILIENCY & RELOCATION 1400 FOUNTAINGROVE PARKWAY SANTA ROSA, CA 95404



PLANNING PACKAGE

CANDIDATE PLANT LIST

	Water Needs	Exposure	Height	Spread	Туре	Bloom Time
STREETSCAPE						
Grevillea lanigera ' Coastal ' Gem	L	Full Sun	1'	4-5'	Shrub	Year-round
Myoporum parvifloium ' putah creek'	L	Full Sun	<1'	10-15'	Shrub	Summer
Zauschneria 'Calistoga'	Ĺ	Full Sun	1-2'	2-4'	Shrub	Summer, Fall, Winte
Phlomis fruticosa	L.	Full Sun	2-4'	3-5'	Shrub	Spring, Summer
PLANTERS						
Dasylirion wheeleri	VL	Full Sun	4-6'	3-4'	Succulent	Summer
Chondropetalum tectorum	L	Sun or Shade	2-3'	3-4'	Grass	Summer, Fall
Lomandra longifolia ' lime tough'	L	Sun or Shade	2-3'	2-4'	Grass	Summer
Stachys byzantina	L	Full Sun	.75-1.5'	4-8'	Herb	Spring, Summer
Origanum ' Kent Beauty'	M	Full Sun	1-3'	1-2'	Herb	Summer, Fall
Echinacea purpurea	M	Sun, Part Shade	2-5'	1.5-2'	Herb	Summer
Furcraea foetida ' Variegata'	L	Sun, Part Shade	3-5'	3-5'	Succulent	At Maturity
Mangave ' Spotty Dotty'	L	Full Sun	1'	2-3'	Succulent	Infrequent
Chrysocephalum 'Silsun'	M	Full Sun	5-7"	1-1.5'	Shrub	Summer
LID						
Juncus effusus	M	Sun, Part Shade	5-6.5	3'	Grass	Summer
Achillea millefolium	L	Full Sun to Full Shade	1-3'	.5-1.5'	Herb	Summer, Spring
Carex divulsa	Ĺ	Sun or Shade	1-2'	1-2'	Grass	Spring
STREET TREES						
Quercus suber	L	Full Sun, Part Shade	70'	30'	Evergreen Tree	Spring
Pistachia chinensis	L	Full Sun, Part Shade	35'	25-35'	Deciduous Tree	Spring
Celtis Australis	L	Full Sun to Full Shade	70'	40-50'	Deciduous Tree	Spring
Tilia cordata	М	Full Sun, Part Shade	50-70'	35-50'	Deciduous Tree	Summer
SITE TREES						
Quercus agrifolia	VL	Full Sun, Part Shade	70'	20-70'	Evergreen Tree	Spring
Quercus Iobata	L	Full Sun, Part Shade	70'	50'	Deciduous Tree	Spring


NOT FOR CONSTRUCTION

PROJECT NUMBER:

LANDSCAPE PLAN

SHEET NUMBER:

L- '





COAL DESIGN GROUP

200 E STREET, SANTA ROSA, CA 95404 619.698.9177 | www.coargroup.com

(CONSULTANT LOGO)

PROJECT:

SANTA ROSA

FIRE STATION 5

RESILIENCY &

RELOCATION

1400 FOUNTAINGROVE

PARKWAY

SANTA ROSA, CA 95404



DESCRIPTION:

DESCRIPTION 1 1/11/22

NOT FOR CONSTRUCTION

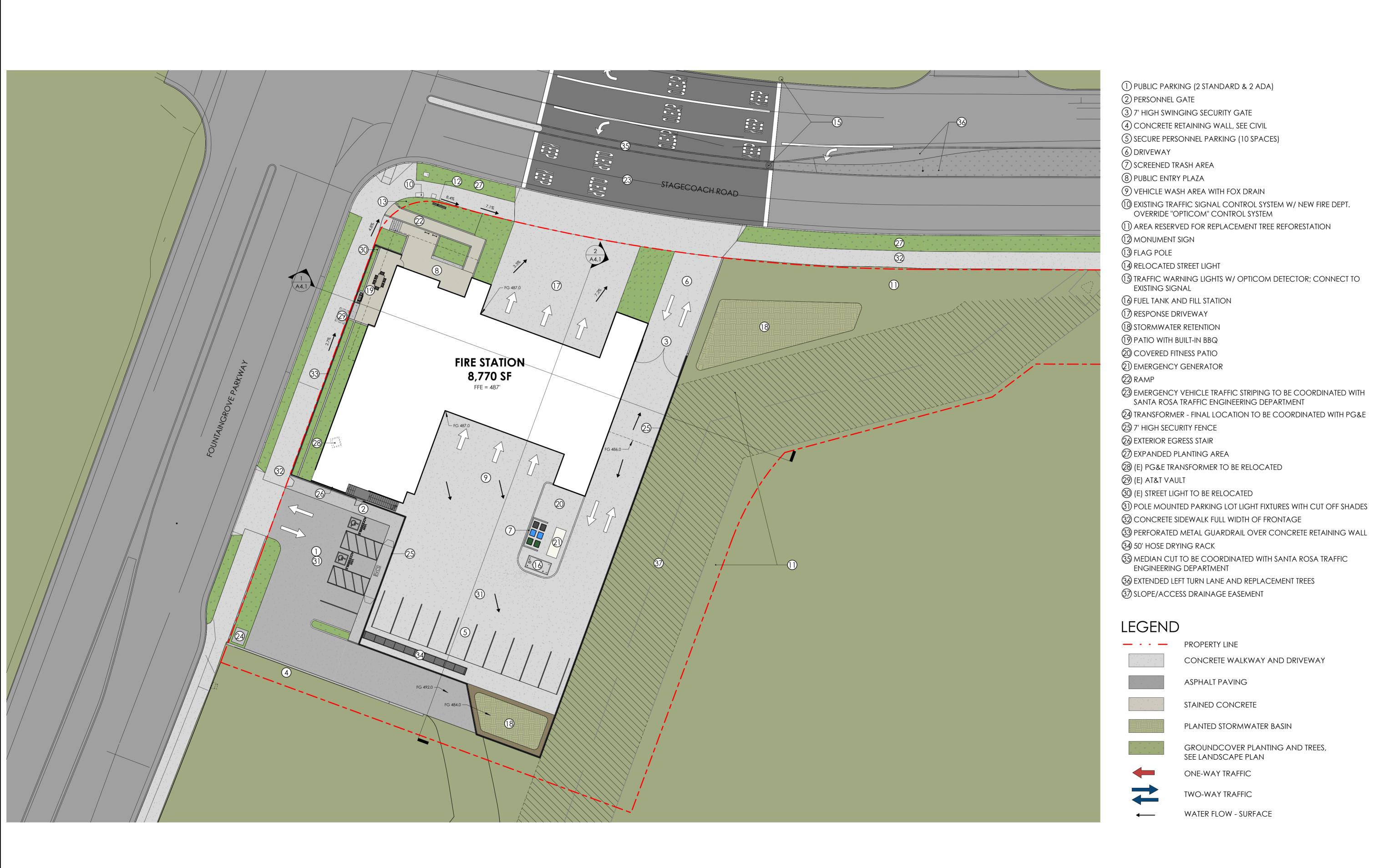
PROJECT NUMBER: 221003

SHEET TITLE

NEIGHBORHOOD CONTEXT MAP

SHEET NUMBER:

A1.0



200 E STREET, SANTA ROSA, CA 95404 619.698.9177 | www.coargroup.com

PROJECT:

Santa Rosa

FIRE STATION 5 RESILIENCY & RELOCATION

1400 FOUNTAINGROVE PARKWAY SANTA ROSA, CA 95404



DESCRIPTION:

PLANNING PACKAGE 05/09/23

> **NOT FOR** CONSTRUCTION

PROJECT NUMBER: 221003

SHEET TITLE:

SITE PLAN

LEGEND

SEALED CONCRETE

POLISHED STAINED CONCRETE

HIGH DENSITY CONCRETE

RUBBER MAT



LOBBY FR / HWH JAN. RR OFFICE CAP. OFFICE HALL DAY ROOM BUNK 1 BUNK 2 BUNK 3 BUNK 4 BUNK 5 STORAGE LAUN. RR ACC RR ACC RR ELEC STORAGE COMM CAPTAIN CAP. RR VESTIBULE APPARATUS BAY APP. STORAGE HALL TURNOUTS (19) DECON. / JAN. SHOP FITNESS DINING KITCHEN RR TOTAL NET SF CORE	NET AREA
JAN. RR OFFICE CAP. OFFICE HALL DAY ROOM BUNK 1 BUNK 2 BUNK 3 BUNK 4 BUNK 5 STORAGE LAUN. RR ACC RR ELEC STORAGE COMM CAPTAIN CAP. RR VESTIBULE APPARATUS BAY APP. STORAGE HALL TURNOUTS (19) DECON. / JAN. SHOP FITNESS DINING KITCHEN RR TOTAL NET SF	218 SF
RR OFFICE CAP. OFFICE HALL DAY ROOM BUNK 1 BUNK 2 BUNK 3 BUNK 4 BUNK 5 STORAGE LAUN. RR ACC RR ACC RR ELEC STORAGE COMM CAPTAIN CAP. RR VESTIBULE APPARATUS BAY APP. STORAGE HALL TURNOUTS (19) DECON. / JAN. SHOP FITNESS DINING KITCHEN RR TOTAL NET SF	34 SF
OFFICE CAP. OFFICE HALL DAY ROOM BUNK 1 BUNK 2 BUNK 3 BUNK 4 BUNK 5 STORAGE LAUN. RR ACC RR ACC RR ELEC STORAGE COMM CAPTAIN CAP. RR VESTIBULE APPARATUS BAY APP. STORAGE HALL TURNOUTS (19) DECON. / JAN. SHOP FITNESS DINING KITCHEN RR TOTAL NET SF	42 SF
CAP. OFFICE HALL DAY ROOM BUNK 1 BUNK 2 BUNK 3 BUNK 4 BUNK 5 STORAGE LAUN. RR ACC RR ELEC STORAGE COMM CAPTAIN CAP. RR VESTIBULE APPARATUS BAY APP. STORAGE HALL TURNOUTS (19) DECON. / JAN. SHOP FITNESS DINING KITCHEN RR TOTAL NET SF	75 SF
HALL DAY ROOM BUNK 1 BUNK 2 BUNK 3 BUNK 4 BUNK 5 STORAGE LAUN. RR ACC RR ACC RR ELEC STORAGE COMM CAPTAIN CAP. RR VESTIBULE APPARATUS BAY APP. STORAGE HALL TURNOUTS (19) DECON. / JAN. SHOP FITNESS DINING KITCHEN RR TOTAL NET SF	252 SF
DAY ROOM BUNK 1 BUNK 2 BUNK 3 BUNK 4 BUNK 5 STORAGE LAUN. RR ACC RR ACC RR ELEC STORAGE COMM CAPTAIN CAP. RR VESTIBULE APPARATUS BAY APP. STORAGE HALL TURNOUTS (19) DECON. / JAN. SHOP FITNESS DINING KITCHEN RR TOTAL NET SF	166 SF
BUNK 1 BUNK 2 BUNK 3 BUNK 4 BUNK 5 STORAGE LAUN. RR ACC RR ACC RR ELEC STORAGE COMM CAPTAIN CAP. RR VESTIBULE APPARATUS BAY APP. STORAGE HALL TURNOUTS (19) DECON. / JAN. SHOP FITNESS DINING KITCHEN RR TOTAL NET SF	758 SF
BUNK 2 BUNK 3 BUNK 4 BUNK 5 STORAGE LAUN. RR ACC RR ACC RR ELEC STORAGE COMM CAPTAIN CAP. RR VESTIBULE APPARATUS BAY APP. STORAGE HALL TURNOUTS (19) DECON. / JAN. SHOP FITNESS DINING KITCHEN RR TOTAL NET SF	459 SF
BUNK 3 BUNK 4 BUNK 5 STORAGE LAUN. RR ACC RR ACC RR ELEC STORAGE COMM CAPTAIN CAP. RR VESTIBULE APPARATUS BAY APP. STORAGE HALL TURNOUTS (19) DECON. / JAN. SHOP FITNESS DINING KITCHEN RR TOTAL NET SF	142 SF
BUNK 4 BUNK 5 STORAGE LAUN. RR ACC RR ACC RR ELEC STORAGE COMM CAPTAIN CAP. RR VESTIBULE APPARATUS BAY APP. STORAGE HALL TURNOUTS (19) DECON. / JAN. SHOP FITNESS DINING KITCHEN RR TOTAL NET SF	142 SF
BUNK 5 STORAGE LAUN. RR ACC RR ACC RR ELEC STORAGE COMM CAPTAIN CAP. RR VESTIBULE APPARATUS BAY APP. STORAGE HALL TURNOUTS (19) DECON. / JAN. SHOP FITNESS DINING KITCHEN RR TOTAL NET SF	142 SF
STORAGE LAUN. RR ACC RR ACC RR ELEC STORAGE COMM CAPTAIN CAP. RR VESTIBULE APPARATUS BAY APP. STORAGE HALL TURNOUTS (19) DECON. / JAN. SHOP FITNESS DINING KITCHEN RR TOTAL NET SF	142 SF
LAUN. RR ACC RR ACC RR ELEC STORAGE COMM CAPTAIN CAP. RR VESTIBULE APPARATUS BAY APP. STORAGE HALL TURNOUTS (19) DECON. / JAN. SHOP FITNESS DINING KITCHEN RR TOTAL NET SF	142 SF
RR ACC RR ACC RR ELEC STORAGE COMM CAPTAIN CAP. RR VESTIBULE APPARATUS BAY APP. STORAGE HALL TURNOUTS (19) DECON. / JAN. SHOP FITNESS DINING KITCHEN RR TOTAL NET SF	50 SF
ACC RR ACC RR ELEC STORAGE COMM CAPTAIN CAP. RR VESTIBULE APPARATUS BAY APP. STORAGE HALL TURNOUTS (19) DECON. / JAN. SHOP FITNESS DINING KITCHEN RR TOTAL NET SF	79 SF
ACC RR ELEC STORAGE COMM CAPTAIN CAP. RR VESTIBULE APPARATUS BAY APP. STORAGE HALL TURNOUTS (19) DECON. / JAN. SHOP FITNESS DINING KITCHEN RR TOTAL NET SF	78 SF
ELEC STORAGE COMM CAPTAIN CAP. RR VESTIBULE APPARATUS BAY APP. STORAGE HALL TURNOUTS (19) DECON. / JAN. SHOP FITNESS DINING KITCHEN RR TOTAL NET SF	86 SF
STORAGE COMM CAPTAIN CAP. RR VESTIBULE APPARATUS BAY APP. STORAGE HALL TURNOUTS (19) DECON. / JAN. SHOP FITNESS DINING KITCHEN RR TOTAL NET SF	86 SF
COMM CAPTAIN CAP. RR VESTIBULE APPARATUS BAY APP. STORAGE HALL TURNOUTS (19) DECON. / JAN. SHOP FITNESS DINING KITCHEN RR TOTAL NET SF	143 SF
CAPTAIN CAP. RR VESTIBULE APPARATUS BAY APP. STORAGE HALL TURNOUTS (19) DECON. / JAN. SHOP FITNESS DINING KITCHEN RR TOTAL NET SF	40 SF
CAP. RR VESTIBULE APPARATUS BAY APP. STORAGE HALL TURNOUTS (19) DECON. / JAN. SHOP FITNESS DINING KITCHEN RR TOTAL NET SF	53 SF
VESTIBULE APPARATUS BAY APP. STORAGE HALL TURNOUTS (19) DECON. / JAN. SHOP FITNESS DINING KITCHEN RR TOTAL NET SF	149 SF
APPARATUS BAY APP. STORAGE HALL TURNOUTS (19) DECON. / JAN. SHOP FITNESS DINING KITCHEN RR TOTAL NET SF	105 SF
APP. STORAGE HALL TURNOUTS (19) DECON. / JAN. SHOP FITNESS DINING KITCHEN RR TOTAL NET SF	64 SF
HALL TURNOUTS (19) DECON. / JAN. SHOP FITNESS DINING KITCHEN RR TOTAL NET SF	2657 SF
TURNOUTS (19) DECON. / JAN. SHOP FITNESS DINING KITCHEN RR TOTAL NET SF	75 SF
DECON. / JAN. SHOP FITNESS DINING KITCHEN RR TOTAL NET SF	100 SF
SHOP FITNESS DINING KITCHEN RR TOTAL NET SF	1 <i>7</i> 0 SF
FITNESS DINING KITCHEN RR TOTAL NET SF	161 SF
DINING KITCHEN RR TOTAL NET SF	165 SF
KITCHEN RR TOTAL NET SF	424 SF
RR TOTAL NET SF	248 SF
TOTAL NET SF	328 SF
	81 SF
CORE	8061 SF
	683 SF
TOTAL GROSS SF	8,744 SF

COAL DESIGN GROUP

200 E STREET, SANTA ROSA, CA 95404 619.698.9177 | www.coargroup.com

PROJECT:

SANTA ROSA

FIRE STATION 5

RESILIENCY &

RELOCATION

1400 FOUNTAINGROVE

PARKWAY

SANTA ROSA, CA 95404



DESCRIPTION: DATE:

PLANNING 05/09/23
PACKAGE

NOT FOR CONSTRUCTION

PROJECT NUMBER: 221003

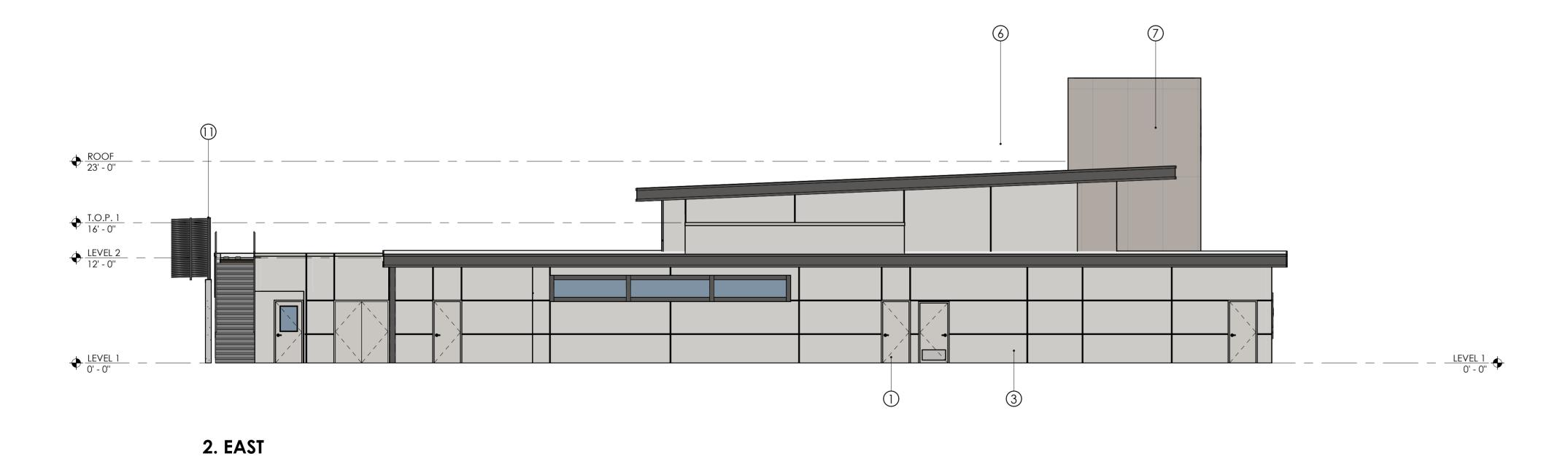
SHEET TITLE:

FLOOR PLAN

SHEET NUMBER:

A2.0





200 E STREET, SANTA ROSA, CA 95404 619.698.9177 | www.coargroup.com

- 1) HOLLOW METAL DOORS AND FRAMES, TYP. AT EXTERIOR
- ③ INTEGRAL COLOR STUCCO, TYP.

- 8) INSET ROUTERED PANEL DESIGN

② ENERGY EFFICIENT ALUMINUM STOREFRONT, TYP.

4 OUTSWING BI-FOLD DOORS

(5) NOT USED

6 METAL FASCIA

- 7) FIBER CEMENT PANELS EQUITONE TECTIVA OR EQUAL
- 9 CONCRETE RETAINING WALLS, TYP.
- 10 BUILDING SIGNAGE
- 1) 7'-0" HIGH LOUVERED FENCE
- 12 ALUMINUM SOFFIT PANELS WITH SIMULATED WOOD FINISH

PROJECT: Santa Rosa FIRE STATION 5 RESILIENCY & RELOCATION 1400 FOUNTAINGROVE PARKWAY SANTA ROSA, CA 95404



DESCRIPTION:

PLANNING PACKAGE

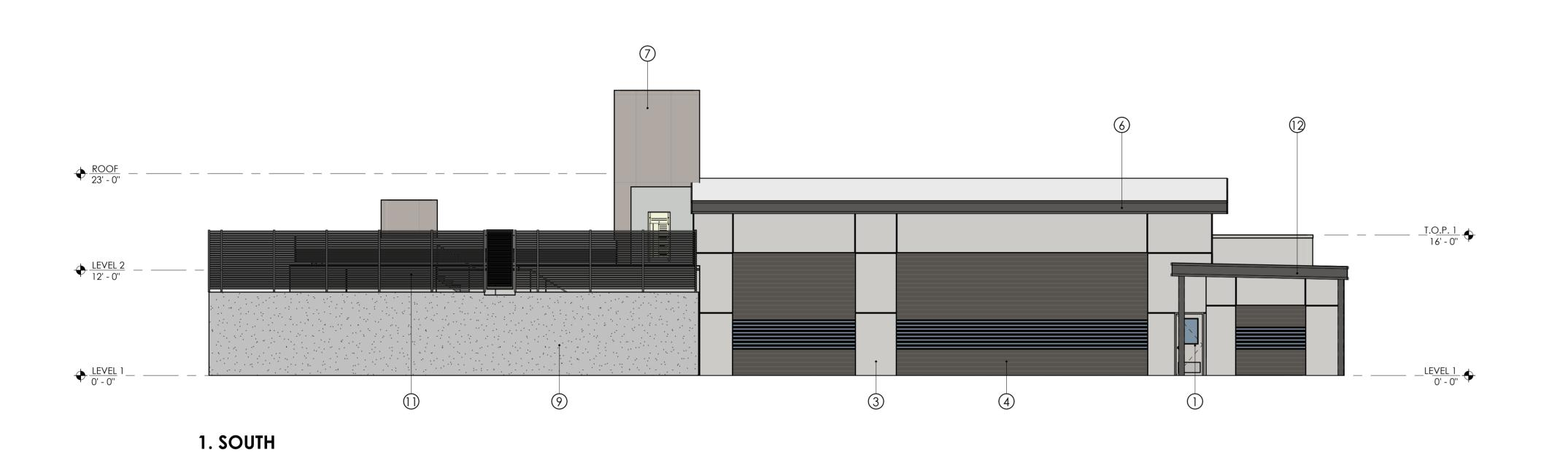
05/09/23

NOT FOR CONSTRUCTION

PROJECT NUMBER:

SHEET TITLE:

EXTERIOR ELEVATIONS





2. WEST

200 E STREET, SANTA ROSA, CA 95404 619.698.9177 | www.coargroup.com

1) HOLLOW METAL DOORS AND FRAMES, TYP. AT EXTERIOR

② ENERGY EFFICIENT ALUMINUM STOREFRONT, TYP.

③ INTEGRAL COLOR STUCCO, TYP.

4 OVERHEAD COILING DOORS WITH VISION LITES

(5) NOT USED

6 METAL FASCIA

7) FIBER CEMENT PANELS - EQUITONE TECTIVA OR EQUAL

8) INSET ROUTERED PANEL DESIGN

9 CONCRETE RETAINING WALLS, TYP.

(10) ENERGY EFFICIENT CASEMENT WINDOWS

1) 7'-0" HIGH LOUVERED FENCE

(2) COVERED FITNESS PATIO

(13) MULTI-SLIDE PATIO DOOR

PROJECT:

Santa Rosa FIRE STATION 5 RESILIENCY & RELOCATION

1400 FOUNTAINGROVE PARKWAY SANTA ROSA, CA 95404



DESCRIPTION:

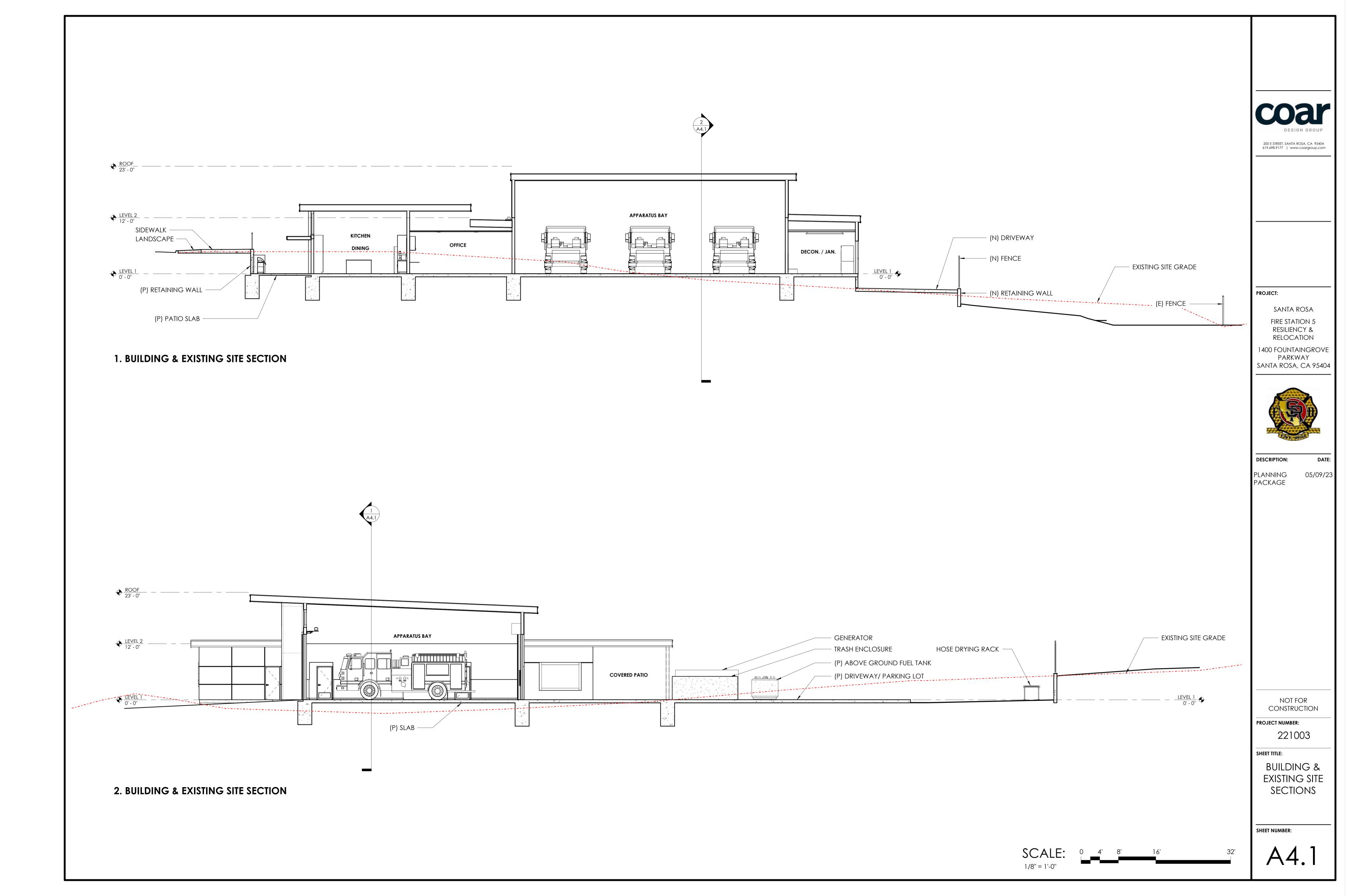
PLANNING PACKAGE 05/09/23

NOT FOR CONSTRUCTION

PROJECT NUMBER: 221003

SHEET TITLE:

EXTERIOR ELEVATIONS





COAL DESIGN GROUP

200 E STREET, SANTA ROSA, CA 95404 619.698.9177 | www.coargroup.com

PROJECT:

SANTA ROSA

FIRE STATION 5

RESILIENCY &

RELOCATION

1400 FOUNTAINGROVE

PARKWAY

SANTA ROSA, CA 95404



DESCRIPTION:

PLANNING PACKAGE

G 05/09/23

NOT FOR CONSTRUCTION

PROJECT NUMBER: 221003

SHEET TITLE:

3D VIEW -EXTERIOR

SHEET NUMBER:

A5.0