

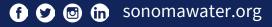
Sonoma Water

Clean. Reliable. Essential. Every day.

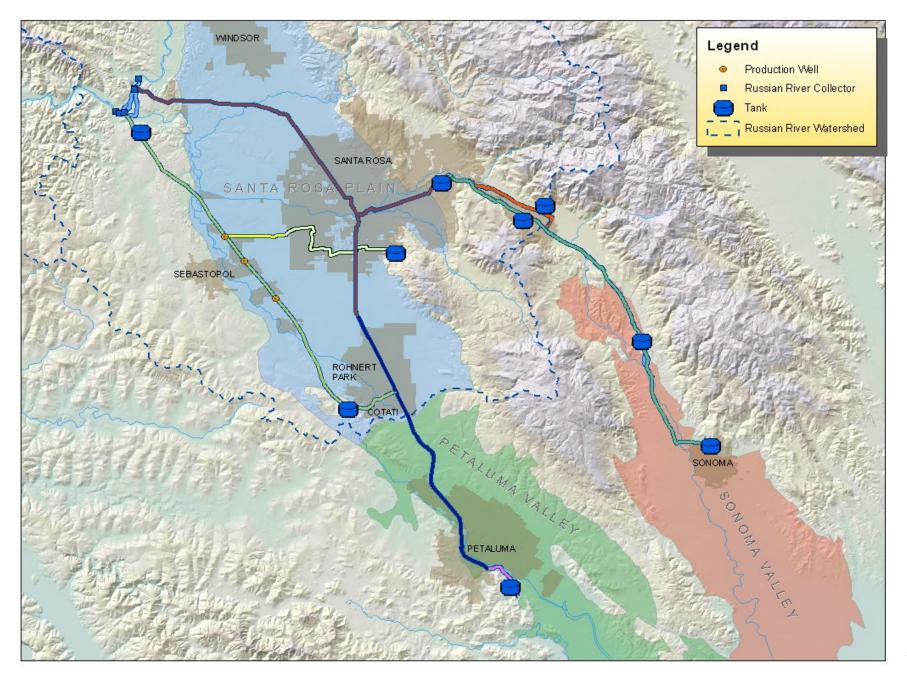
FY 2023-2024 Proposed Budget and Rates Water Transmission System

Lynne Rosselli
ADMINISTRATIVE SERVICES
DIVISION MANAGER
Lynne.Rosselli@scwa.ca.gov

Jake Spaulding
FINANCE MANAGER
Jake.Spaulding@scwa.ca.gov







Transparent and collaborative process to bring rates to Board of Directors by end of April

Technical Advisory Committee (Jan-March) Water
Contractor
Boards &
Councils
(March)

Water Advisory Committee (April)

Sonoma
Water Board
of Directors
(April)



















Budget includes multiple water transmission system activities and funds

- Operations and Maintenance
- Four Subfunds
- Five Capital Funds
- Debt Service Funds







Challenges

- Aging Infrastructure
- Maintenance Needs
- Increased Repairs
- Natural Hazard Vulnerabilities







\$6.34 million budgeted for hazard mitigation projects to reduce risks

Bennett Valley Fault Crossing

Ely Booster Pump Station Flood Mitigation

RDS Pump and Motor Control Center Replacement

Seismic Retrofit of Storage Tanks

Wilfred Booster Station



\$5.94 million budgeted for other capital projects to increase resiliency

Kawana-Ralphine SBS Pipeline Acquisition (SE Greenway)

Mirabel/Wohler Storage Building

Occidental Road and Sebastopol Road Wells

Ralphine Tanks Flow Thru Conversion

Warm Springs Dam Hydroturbine Retrofit

Wohler Bridge Fiber Optic Cable

Total FY23-24 Capital Budget including Hazard Mitigation Projects: \$12.28M





\$40.4 million budgeted for operations and maintenance to protect, improve and maintain system reliability

Projects

Aqueduct Cathodic Protection

Collector Well, Pump, Pipeline, Valve Rehabilitations/Replacements

Emergency Inventory Procurement

Tank Recoats & Tank Maintenance Program

Studies

DeMuth Property Hydrogeologic Investigation

Groundwater Banking Feasibility Study

Regional Water Supply Resiliency Study

Transmission System Modeling & Condition Assessments Programs



\$9.78 million for Biological Opinion, Water Supply Planning and Water Conservation



A leaky toilet is no joke and could cost you a lot of \$\$\$

TAKE THE DYE TAB CHALLENGE

Test your toilet(s) to see if you have a sneaky leak.

SHARE YOUR RESULTS

Visit us online to enter your toilet test results and be entered to win a \$25 gift card.



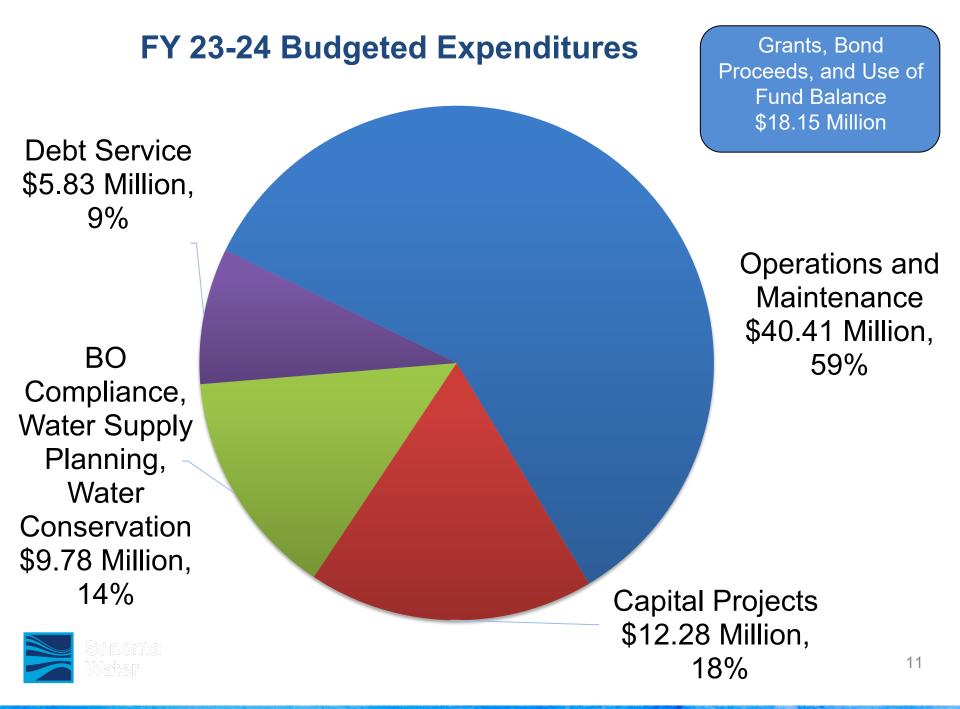




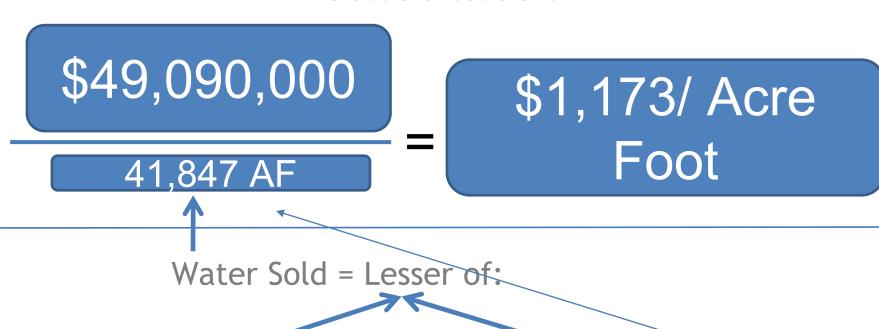
Expenditures compared to FY 22-23

	FY22-23	FY23-24	
	Budget (in Millions)	Budget (in Millions)	Change (in Millions)
Operations and Maintenance	\$38.68	\$40.41	\$1.73
Capital Projects	\$13.25	\$12.28	(\$0.97)
BO Compliance, Water Supply Planning, Water Conservation	\$13.89	\$9.78	(\$4.11)
Debt Service	\$6.01	\$5.83	(\$0.18)
Totals	\$71.83	\$68.30	(\$3.53)

Grants, Use of Fund Balance,	\$15.31	\$18.15	\$2.84
and Bond Proceeds	\$13.51	\$10.12	\$2.64



Example of how rates are calculated

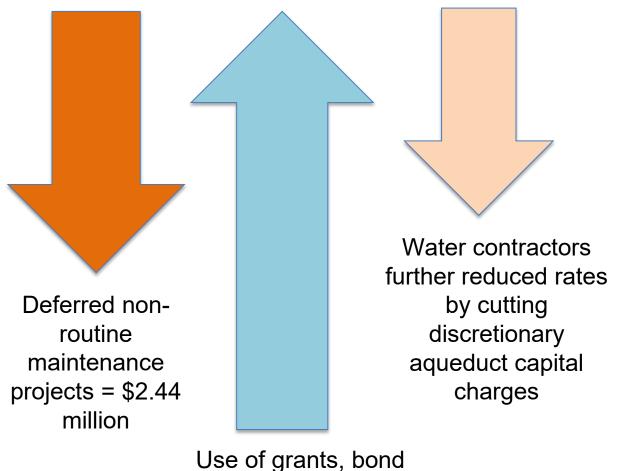


45,128 AF

41,847 AF



Steps taken to reduce budget and rate



Result:

Rate increase dropped from over 20% to 10.56%

Total cost per gallon is \$0.004

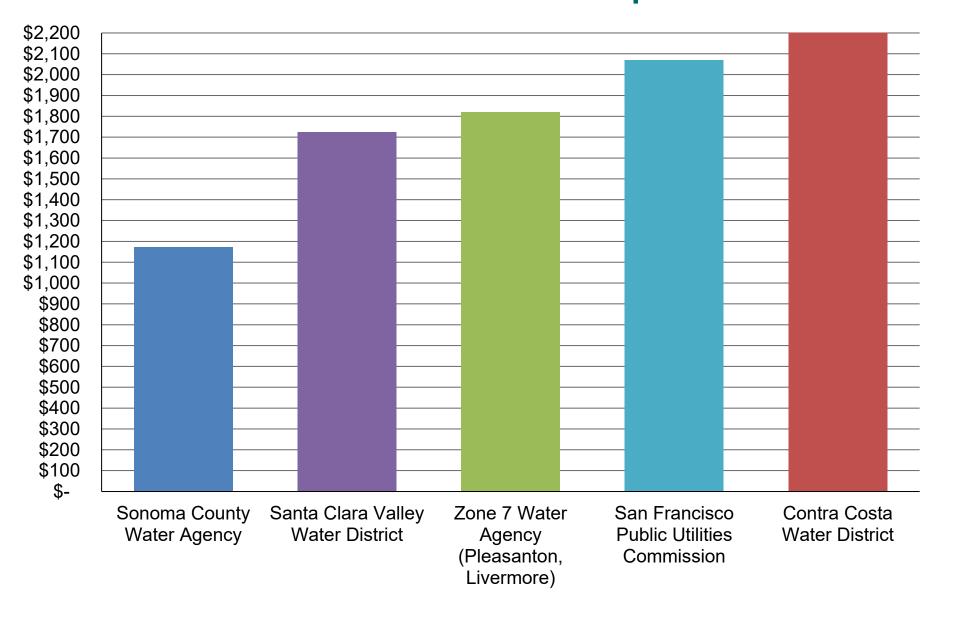


Use of grants, bond proceeds, and fund balance = \$18.15 million

Proposed Rates for FY 23-24

Charge / Aqueduct	Santa Rosa	Petaluma	Sonoma
Deliveries (Acre-Feet)		41,847	
O&M	\$903.30	\$903.30	\$903.30
Water Management Planning	\$0.00	\$0.00	\$0.00
Watershed Planning & Restoration	\$35.96	\$35.96	\$35.96
Recycled Water and Local Supply	\$0.00	\$0.00	\$0.00
Water Conservation	\$54.08	\$54.08	\$54.08
Total O&M	\$993.34	\$993.34	\$993.34
Storage & Common Bond/Loan Charges	\$168.75	\$168.75	\$168.75
Sonoma Aqueduct Bond/Loan Charge			\$151.68
Prime Contractors	\$1,162.09	\$1,162.09	\$1,313.77
<u>Discretionary Charges</u>			
Capital Charges - to build fund balance	\$11.00	\$0.00	\$34.90
for future projects			
Prime Contractors	\$11.00	\$0.00	\$34.90
Total Prime Contractors	\$1,173.09	\$1,162.09	\$1,348.67
Total Overall Increase:	10.56%	9.42%	10.56%

2023 wholesale water rates per Acre-Foot



Long Range Financial Plan

Estimated \$272.5 Million in Projects to 2030

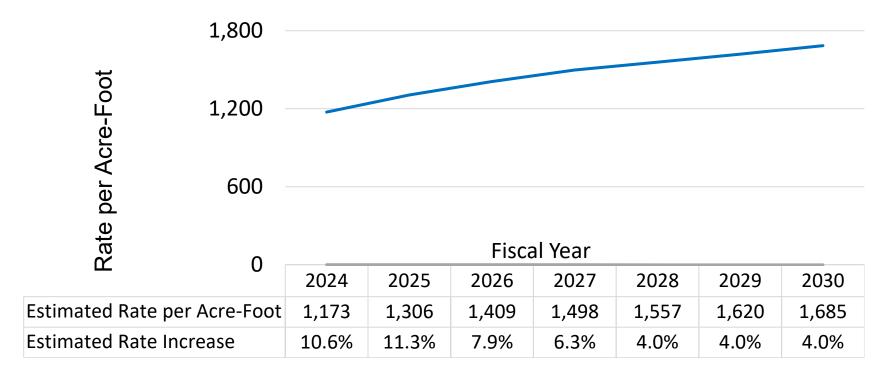
Capital Projects on Santa Rosa Aqueduct	Estimated Costs (in Millions)
Santa Rosa Creek Crossing Seismic Hazard Mitigation	\$11.5

Water Contractors Pay a Share of these Estimated Costs	Estimated Costs (in Millions)
Hazard Mitigation Projects	\$64.4
Resiliency Projects	\$70.8
Maintenance Projects	\$124.0
Biological Opinion Dry Creek Habitat Enhancement	\$1.8



Long Range Financial Plan

Example Santa Rosa Aqueduct Rate Scenario



- Assumes Water Demand Growth of 1.5% based on 2020 Deliveries to 56,000 AF in 2035. Higher Deliveries would reduce rates.
- Assumes no Grant Funding. Grant Funding would reduce rates.



Rates affected by Inflation, \$7 Million more in project costs annually compared to last fiscal year, and 3 years of Drought.

Santa Rosa Water Budget Impacts

- 10.56% increase = \$2.5m increase
 - \$750k unplanned increase
 - Projected 5% increase in volume purchased
- 11.3% increase (projected) = \$3.2m increase
 - \$1.8m unplanned increase
 - Additional 5% increase in volume purchased
- Current long range financial plan incorporates 6% increase
- Covered by fund balance



Customer Impacts

- No impact next two years
 - Coverage for additional expenditure from fund balance
 - Rates are set for next two years
- Adjustment to future rate cycle
 - Increase in water rates estimated at 5%
 - Local expenditures will be additional



Next steps

 Presentations upon Request to City and Town Councils, and Water District Boards in March

Water Advisory Committee Vote – April 3

Adoption by Sonoma Water's Board – April
 18







Lynne Rosselli Administrative Services Division Manager Lynne.Rosselli@scwa.ca.gov

> Jake Spaulding Finance Manager Jake.Spaulding@scwa.ca.gov







sonomawater.org