## CITYBUS ZERO-EMISSION BUS ROLLOUT PLAN

as mandated by the California Air Resources Board

City Council June 6, 2023

#### Presenters:

Rachel Ede – Deputy Director, Transit Yuri Koslen – Transit Planner

Transportation and Public Works – Transit



#### Zero-Emission Bus Rollout Plan Overview


- Required by California Air Resources Board for all public transit operators
  - Mandate for transition to zero emissions bus (ZEB) fleets established in the Innovative Clean Transit (ICT) regulation
- Includes fixed-route buses and paratransit cutaway vehicles
- Separately, FTA also requires grantees to adopt a Zero-Emission Transition Plan
- Proposal: CityBus to transition its 29-bus fixedroute fleet to battery-electric buses (BEB) by 2035






#### Section A: Transit Agency Information

- Basic Information about agency
  - Fleet size
  - Service Area
  - Agency's Air Districts
  - # of Buses in Maximum Service
  - Sustainability Plans and Goals
    - 2005 GHG reduction target
    - 2012 Climate Action Plans
    - 2020 Declaration of Climate Emergency
    - CityBus Short-Range Transit Plan









#### Section B: Rollout Plan General Information

- Who created Rollout Plan?
- Cost of creating it?
- Documentation of Board Approval
- Full ZEB transition date

2018	CARB passed ICT Rule requiring conversion to ZEB fleet
2023	CityBus first BEBs in service; ZEB Rollout Plan due to CARB
2027	70% Fixed Route fleet will be electrified
2029	ICT states 100% of new bus purchases must be ZEBs
2035	100% of fixed route fleet and 75% of cutaway fleet will be electrified.
2040	ICT requires full ZEB Fleet

## Section C: Technology Portfolio

- Type of ZEBs and why BEBs for CityBus
  - Vehicle Range of Operations Needed
  - 100% Local Renewable Power



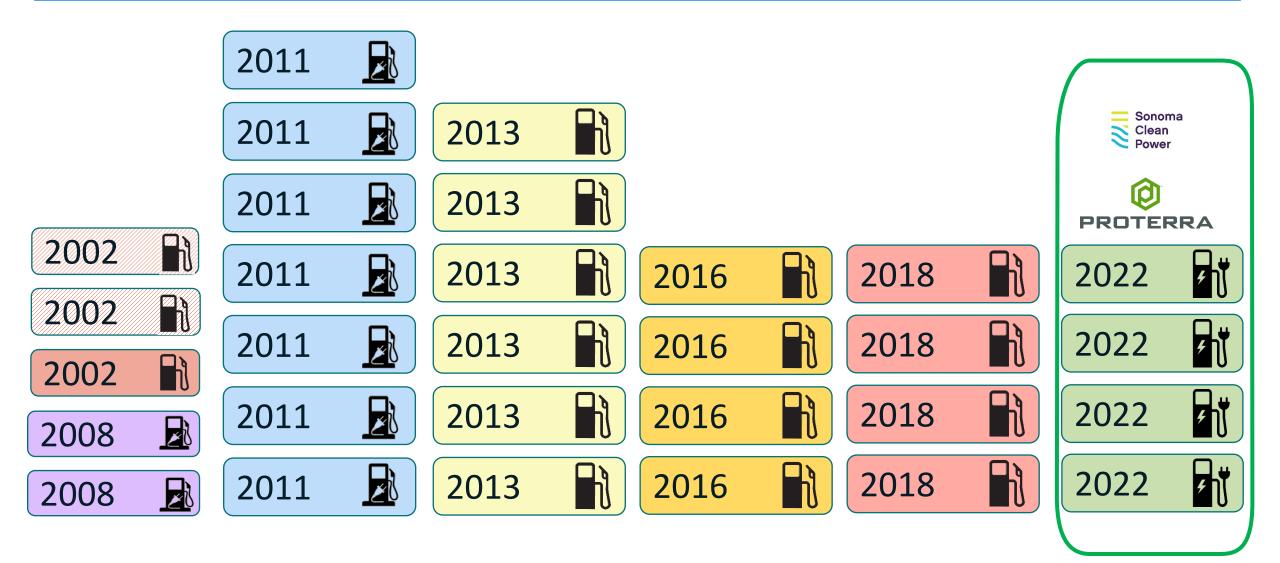
#### Section D: Current and Future Fleet Composition

- Current and Future Fleet Size
- Bus Procurement
  Plan and Schedule
- Bus Range Requirements

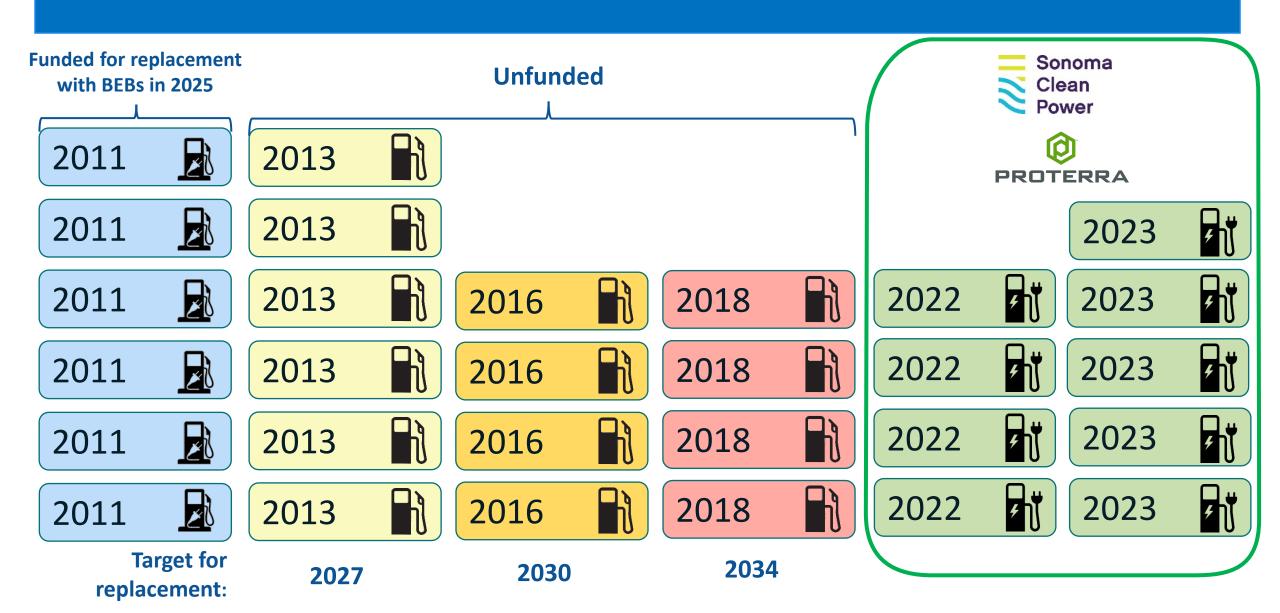
	# of NEW					
	ZEB being	Total BEBs	% of fleet	Fixed or		Estimated
Year	Purchased	in Fleet	electrified	Cutaway	Funded	Cost/Bus
2022	4	4	10%	Fixed	yes	\$1,200,000
2023	5	9	22%	Fixed	yes	\$1,400,000
2025	6	15	37%	Fixed	yes	\$1,500,000
					application	
2027	6	21	51%	Fixed	submitted	\$1,500,000
2030	4	25	61%	Fixed	unfunded	\$1,500,000
2032	4	29	71%	cutaway	unfunded	\$1,200,000
				Fixed and		
2034	8	37	90%	cutaway	unfunded	\$2,700,000
2036	4	41	100%	cutaway	unfunded	\$1,200,000

<sup>\*</sup>State and federal funding applications pending

#### Section D: Current Fleet Composition



### Section D: Future Fixed Fleet Composition



### Section D: Current/Future Cutaway Fleet Composition

- Federally compliant purchasing mechanism
- Vehicle evaluation and availability
  - Battery sizing, seating, cost, vehicle availability
- Beginning public engagement process
- Vehicles replaced every 7-10 years, re-evaluate BEBs with each purchase
- First cutaway electric vehicle scheduled for 2032 based on current market conditions, charging needs and funding

• Full cutaway electrification 2037



Funded for gas vehicle replacements

2024

2010

2014

2014

2014

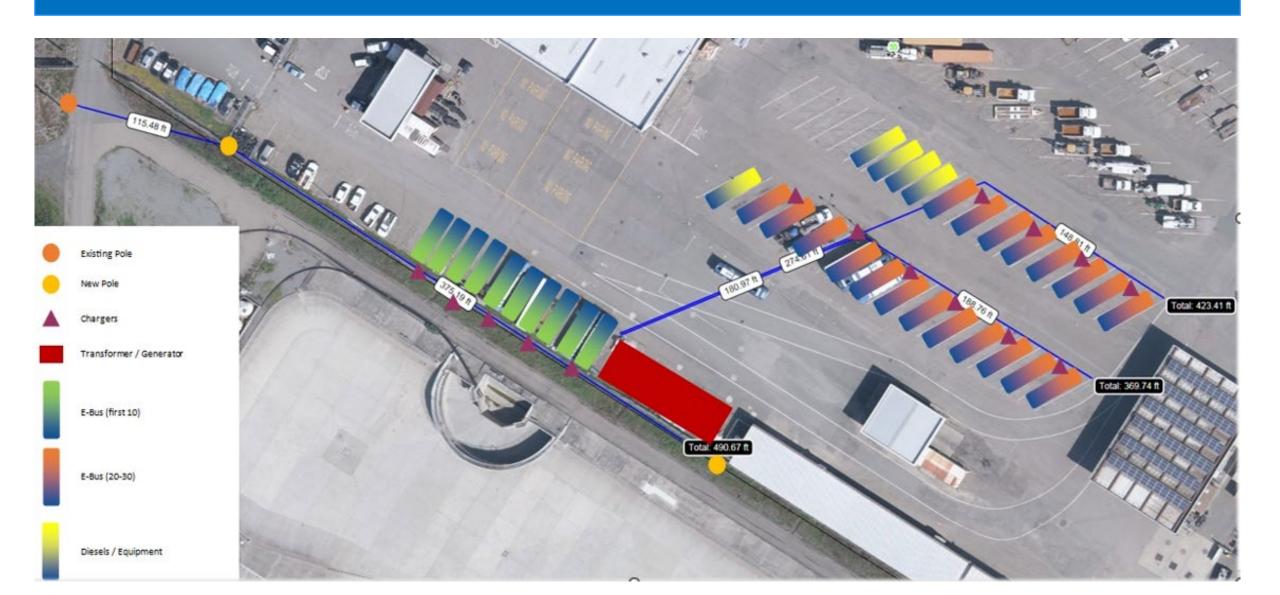
#### Section E: Facilities and Infrastructure

- Identify Facilities
- Role of Electric Utility
- Current Facilities
  Assessment
- Planned Fueling Infrastructure





#### Section E: Facilities and Infrastructure



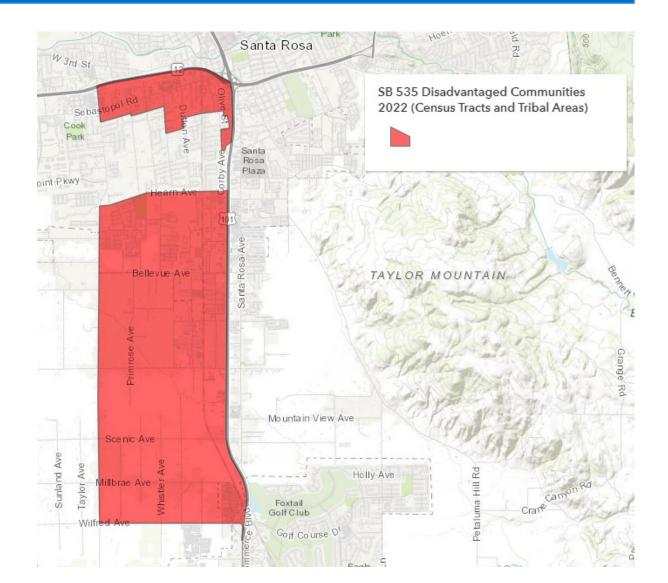
#### Section E: Facilities and Infrastructure

Phase	Charging Infrastructure	Estimated Timeline	Estimated Cost	Funding
Phase 1	Infrastructure to support 750kWh 3, 150kW- Dual Port	Completed 2022	\$800,000	Completed
Phase 1B	2, 150kW- Dual Port	2023	\$245,000	Funding Awarded
Phase 2	5, 150kW- Dual Port	2025	\$1,499,000	Funding Awarded
Phase 2+ Resiliency	Engineering study, Resiliency, battery back, solar, 5 150kW Dual Port	2025	\$4,375,000	Unfunded
Phase 3	3, 150kW- Dual Port	2031-33+	\$900,000	Unfunded
Phase 3P	5, 150kW- Triple Port for Paratransit vehicles	2031-35+	\$1,500,000	Unfunded

#### Section F: Providing Service in DACs

- Identify SB 535 Disadvantaged Communities (DACs)
- Deployment of CityBus BEBs in Santa Rosa DACs

Route	Frequency (min.)	2019 Ridership	2022 Ridership
2	30	111,466	68,598
2B	30	139,498	97,937
12	30	96,185	54,482
15	60	59,674	51,561



### Section G: Workforce Training

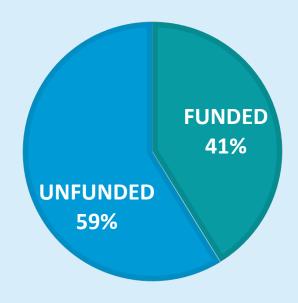
- Current Training
- New Training Required for Battery Electric Buses
  - Supervisors
  - Bus Operators
  - Fleet Maintenance staff

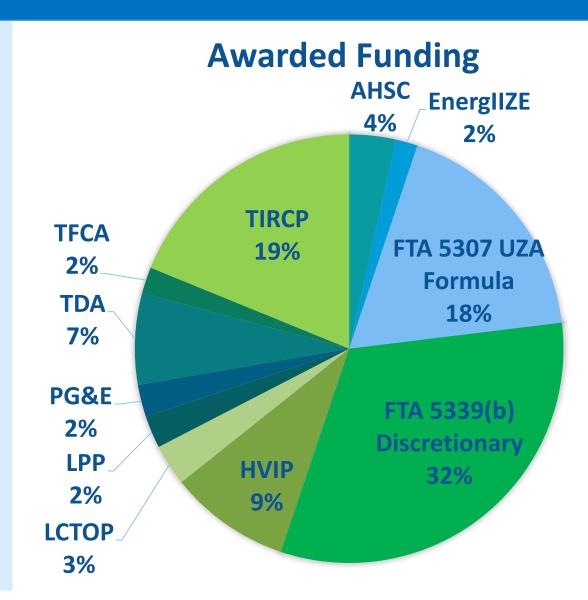


#### Section H: Potential Funding Sources

#### **Funding Status**

- Projected fully electrified fleet: \$55M
  - \$22M awarded to date





### Section I: Start-up and Scale-up Challenges

## Cost Considerations

- Vehicle and infrastructure costs
- Fueling costs
- Availability of continued funding

#### Resiliency Considerations

- Battery back-up
- Diesel generator back-up
- Solar generation

## Paratransit Fleet Transition

- Near term
   gasoline
   purchases likely
- Paratransit BEB market and technology still developing
- Vehicle evaluation needed

# Future technologies

- Telematics (realtime bus energy management)
- Charger
   management
   software (depot
   charging
   enhanced
   management)

#### Summary

- Fixed-route fleet electrification required by 2040
- ZEB Rollout Plan must be approved by transit agency governing body
- CityBus estimating full electrification of fixedroute fleet by 2037, 3-years prior to ICT deadline
- \$55M projected cost of initial full electrification of fleet
  - \$22M in current grant awards
- Next steps:
  - Seek Council approval of ZEB Rollout Plan
  - Submit to CARB by June 30, 2023
  - Update ZEB Rollout Plan as needed
  - Continue to investigate electrification of paratransit fleet





